

Men's Basketball Contact: Aaron Leavitt Aaron.Leavitt@valpo.edu 219.464.6953 (phone) \* 219.464.5762 (jax) 1009 Union Street \* Valparaiso, IN \* 46383 nvnv.valpoathletics.com

### 2009-2010 CRUSADER SCHEDULE

DATE	OPPONENT	TIME	RESULT	
Nov. 1	Indianapolis !	4 p.m.	L 88-83	
Nov. 13	at Ball State	6 p.m.	L 88-78	
Nov. 15	at #6/4 North Carolina	3 p.m.	L 88-77	
Nov. 19	IU-South Bend	7:05 p.m.	W 78-56	
Nov. 22	at #2/2 Michigan State #	11 a.m.	L 90-60	
Nov. 27	at Georgia Southern #	6:30 p.m.	W 97-89	
Nov. 28	vs. Troy #	2 p.m.	L 80-64	
Nov. 29	vs. Arkansas-Fort Smith #	noon	W 86-74	
Dec. 5	at #23/20 Butler *	6 p.m.	L 84-67	
Dec. 9	at #5/5 Purdue	6 p.m.	L 86-62	
Dec. 12	Toledo	2 p.m.	W 81-49	
Dec. 19	Concordia (Wis.)	7:05 p.m.	W 83-57	
Dec. 22	at IPFW	6 p.m.	L 75-72	
Dec. 27	at Akron	1 p.m.	L 77-57	
Dec. 31	Milwaukee *	7:05 p.m.	W 55-54	
Jan. 2	Green Bay *	7:05 p.m.	L 64-58	
Jan. 8	at Detroit *	6 p.m.	L 77-67	
Jan. 10	at Wright State *	3 p.m.	L 59-57	
Jan. 14	Youngstown State *	7:05 p.m.	W 70-66	
Jan. 16	Cleveland State *	1 p.m.	W 78-71	
Jan. 21	at UIC *	7 p.m.	W 64-58	
Jan. 23	at Loyola *	3 p.m.	W 86-67	
Jan. 29	at Milwaukee *	7 p.m.	L 85-82	
Jan. 31	at Green Bay *	1 p.m.	W 84-79	
Feb. 4	Wright State *	7:05 p.m.	L 75-71	
Feb. 6	Detroit *	1 p.m.	W 74-70	
Feb. 8	UIC *	7:05 p.m.	W 83-82	
Feb. 11	at Cleveland State *	6 p.m.	L 80-71	
Feb. 13	at Youngstown State *	6:05 p.m.	W 77-75	
Feb. 17	Loyola *	7:05 p.m.	W 84-73	
Feb. 20	at Bowling Green	1 p.m.	L 87-70	
Feb. 26	#15/10 Butler *	8 p.m.	L 74-69	
March 2	Detroit \$	7 p.m.		
March 5	vs. Green Bay/Youngstown St. \$	§ 5 p.m.		
March 6	vs. Wright State \$	4:15 p.m.		
March 9	vs. TBĀ \$	TBA		
All times Central.				
Home ga	mes in hold and played at Athl	letics-Recreati	ion Center	

Home games in bold and played at Athletics-Recreation Center. ! - indicates exhibition game # - at Legends Classic (Campus sites/Statesboro, Ga.) \$ - at Horizon League Championship (Campus sites/Indianapolis, Ind.)

\* - indicates Horizon League game

### 2009-2010 CRUSADER ROSTER

#	Name	Pos.	Ht.	Wt.	Yr.	Hometown/High School [Prev. School]
1	Michael Rogers	G	6'6"	215	Jr.	Kingston, Jamaica/Redemption [N.Y.] Christian
3	Hrvoje Vucic	С	7'1"	220	Fr.	Split, Croatia/Faust Vrancic
4	Cory Johnson	F	6'7"	225	R-Jr.	Duluth, Minn./Duluth East (Iowa State)
5	Cameron Witt	F	6'9"	215	So.	Launceston, Tasmania, Australia/Launceston
10	Brandon McPherson	G	6'1"	210	R-Sr.	Indianapolis, Ind./Lawrence North
11	Nick Shelton	G	5'11"	150	So.	Frankenmuth, Mich./Frankenmuth
14	Howard Little	G	6'3"	205	Jr.	Chicago, Ill./Stoneridge [Calif.] School
15	Erik Buggs	G	<b>5'10''</b>	155	So.	Memphis, Tenn./Mitchell
20	Tommy Kurth	G	6'1"	175	Fr.	Osceola, Ind./Penn
23	Matt Kenney	G	6'3''	205	Fr.	Mooresville, Ind./Mooresville
32	Brandon Wood	G	6'2''	190	R-So.	Kokomo, Ind./Kokomo (Highland C.C./Southern Ill.)
33	Chris Halvorsen	F	6'8''	190	Fr.	St. Paul, Minn./Henry Sibley
42	Milos Milosevic	F	6'7"	235	So.	Bar, Montenegro/Oakmont [Calif.] H.S. (Yuba College)
45	Ryan Broekhoff	G	6'6''	185	Fr.	Frankston, Victoria, Australia/Australian Institute of Sport
He	Head Coach: Homer Drew (William Jewell '66) - 21st season at Valpo (617-414 overall; 348-292 at Valpo)					
	Associate	Head C	loach: <b>B</b>	ryce I	Drew (V	Valparaiso '98) - 5 <sup>th</sup> season
	Assistant	Coache	s: Luke	Gore	(Bethe	[Tenn.] '01) - 8 <sup>th</sup> season;
						00) - 3 <sup>rd</sup> season
	Student Assistant: Jake Diebler (Valparaiso '09) - 1st season					
	Graduate Assistant: Dan Hartfield (Green Bay '09) - 1 <sup>st</sup> season					

**The Matchup:** Valparaiso (15-16), which finished in a tie for fourth place in the league regular season standings, is the sixth seed for the 2010 Speedway Horizon League Men's Basketball Championship and will host seventh-seeded Detroit Tuesday evening in first round action.

Last Time Out: Valparaiso led #15/10 Butler at the half in front of a capacity crowd at the Athletics-Recreation Center Friday night and was still leading with less than ten minutes to play, but the Crusaders eventually fell to the Bulldogs, 74-69, in both teams' regular season finale. Senior Brandon McPherson broke Valpo's program record for games played in a career with his 128th appearance. Valpo led 49-46 with 10:39 remaining before the Bulldogs went on a 19-3 run over the game's next six minutes to take control. Cory Johnson had a monster game for the Crusaders, hitting nine shots from the floor and 9-of-10 from the free throw line to finish with 28 points while also pulling down ten rebounds. On his senior night, McPherson was the only other Valpo player in double figures, tallying 14 points. The Crusaders struggled immensely from behind the 3-point arc on the night, hitting just 4-of-25 (16.0%) from downtown.


**Series History:** The Crusaders and Titans have met just 12 times in program history, with each team earning six victories. This season, both squads have defended their home court. Detroit rallied from a 10-point halftime deficit to beat Valpo on Jan. 8, 77-67, despite 31 points by Cory Johnson. The Crusaders gained revenge at the ARC on Feb. 6, jumping out to a 19-point halftime lead and then rallying after falling behind in the second half for a 74-70 win. Four Valpo players finished in double figures in that game, led by 18 points from Brandon Wood.

Following the Crusaders: Tuesday's game can be heard live on the Valpo Sports Radio Network (WAKE, 1500 AM, Valparaiso; WEFM, 95.9 FM, Michigan City; WLPR, 89.1 FM, Lowell). Veteran broadcaster Todd Ickow returns for his 19th season on play-by-play for the Crusaders, while Valpo alumnus Andy Viano will handle the color commentary. The game can also be seen live online on the Horizon League Network. Links for the VSRN audio and HLN Video, as well as live statistics, can be found at www.valpoathletics.com.

### SPORTS MEDIA RELATIONS

Requests to cover home games should be made through Aaron Leavitt, Associate Director of Sports Media Relations, by contacting 219-464-6953. Seating is available courtside at the ARC for working media. Media guides, game notes and statistics from both schools will be available to working media.

During the week, all player and coach interview requests should be directed to Aaron Leavitt. Media planning to attend practice should call ahead to Leavitt to confirm practice time. Game-day interviews prior to the match are not permitted. Coach Drew and requested players, as well as requested visiting personnel, will be available following the game.



Men's Basketball Contact: Aaron Leavitt Aaron.Leavitt@valpo.edu 219.464.6953 (phone) \* 219.464.5762 (fax) 1009 Union Street \* Valparaiso, IN \* 46383

www.valpoathletics.com

### HORIZON LEAGUE STANDINGS (as of March 1)

TEAM	HL	OVR
Butler	18-0	26-4
Wright State	12-6	19-11
Green Bay	11-7	20-11
Milwaukee	10-8	18-13
Cleveland State	10-8	15-16
Valparaiso	10-8	15-16
Detroit	9-9	18-13
Loyola	5-13	14-15
UIC	3-15	8-21
Youngstown State	2-16	8-21

### SCHEDULE

#### Tuesday, March 2

#8 Loyola at #5 Cleveland State, 6 p.m.
#10 Youngstown State at #3 Green Bay, 7 p.m.
#9 UIC at #4 Milwaukee, 7 p.m.
#7 Detroit at #6 Valparaiso, 7 p.m.

**Friday, March 5** 3/10 winner vs. 6/7 winner, 5 p.m. 4/9 winner vs. 5/8 winner, 7 p.m.

**Saturday, March 6** 3/6/7/10 winner vs. #2 Wright State, 4:15 p.m. 4/5/8/9 winner at #1 Butler, 7 p.m.

> **Tuesday, March 9** Championship game, 8 p.m.

Wood Named Newcomer of the Year: The Horizon League announced its postseason awards on Monday, and the Crusaders claimed one of the league's speciality awards, as redshirt sophomore Brandon Wood was named the Horizon League Newcomer of the Year. Wood, who spent last season at Highland [Ill.] C.C. after taking a medical redshirt in 2007-08 at Southern Illinois, led the league in scoring this year at 17.5 PPG. He becomes just the fourth Crusader to earn conference Newcomer of the Year accolades, joining Mid-Con honorees Lance Barker (1991-92), Bryce Drew (1994-95) and Lubos Barton (1998-99).

Duo Rakes In Multiple Honors: Wood was joined by redshirt junior Cory Johnson in receiving multiple other honors as well from the league on Monday. The duo both earned spots on the All-League Second Team, marking the first time since 2004-05 that multiple Crusaders have earned all-conference honors (Dan Oppland, Ron Howard). They also each were selected to the All-Newcomer Team, the first time in more than a decade Valpo has placed more than one player on the first-year squad (1998-99: Lubos Barton, Ivan Vujic).

A Look at Valpo in the HL Championship: This year is Valpo's third appearance in the Horizon League Men's Basketball Championship, and the Crusaders are hoping for success along the same lines of two years ago. In 2007-08, Valpo's first year in the league, the Crusaders also finished the regular season in a tie for fourth, but were awarded the sixth seed. That championship saw Valpo win a pair of games before dropping a tight semifinal battle to Cleveland State. Last year, Valpo was the ninth seed and lost a first-round game at fourth-seeded Wright State.

**One More Home Game:** Valpo's win over Loyola on Feb. 17 secured the Crusaders one final home game this season at the Athletics-Recreation Center, a venue which has been extremely Valpo-friendly over the years. Valpo enters Tuesday's matchup with Detroit at 9-3 at the ARC this season. Over the past 17 seasons, the Crusaders are now 179-40 (.817) at the friendly confines of the ARC. In addition, Valpo is just one win shy of its 13th season in the past 17 with double-digit home wins.

**Offensive Improvement:** Despite a season-worst shooting performance from 3-point range (4-of-25, 16%) from the league's best 3-point shooting squad entering the game (38%), Valpo still almost made it to 70 points yet again, falling just one point shy. The Crusader offense has been the key to the improvement Valpo fans have seen this year, as the Crusaders lead the league with 73.0 points per game one year after averaging just 61.3 points per game. Valpo has scored 70 or more points 20 times this year, including 12 of the last 14 games, and has hit the 80-point barrier on nine occasions.

#### STATISTICS (as of March 1) SCORING PPG 1. Brandon Wood - Valpo 17.5 2. Rahmon Fletcher - UWGB 16.6 3. Norris Cole - CSU 16.4 4. Gordon Hayward - Butler 15.8 5. Cory Johnson - Valpo 15.3 REBOUNDING RPG 1. Andy Polka - Loyola 8.8 2. Eli Holman - Detroit 8.7 3. Gordon Hayward - Butler 8.5 4. Randy Berry - UWGB 8.0 5. Jeremy Buttell - UIC 7.5 ASSISTS APG 1. Spencer Stewart - UIC 4.9 2. Courtney Stanley - Loyola 4.7 Norris Cole - CSU 4.2 4. Bryquis Perine - UWGB 4.1 5. Woody Payne - Detroit 4.1 FIELD GOAL PCT. FG% 1. Eli Holman - Detroit .597 2. Cory Johnson - Valpo .555 3. D'Aundray Brown - CSU .512 4. Willie Veasley - Butler .512 5. Anthony Hill - UWM .503 THREE-POINT PCT. 3PT% 1. Seth Evans - UWGB .434 2. Zach Hahn - Butler .429 3. Geoff McCammon - Loyola .426 4. Brandon McPherson - Valpo .417 5. Jeremy Montgomery - CSU .417 FREE THROW PCT. FT% 1. Jeremy Montgomery - CSU .854 2. Robo Kreps - UIC 851 3. Trevon Harmon - CSU .847 Gordon Hayward - Butler .840 4. 5. Brandon McPherson - Valpo .821

**HORIZON LEAGUE** 

**Dramatic Endings:** Valpo has consistently given its fans their money's worth this year with 40 exciting minutes of basketball. In league play, 14 of the Crusaders' 18 games were decided by single digits. Included among those 14 close games were nine games that were within three points or fewer one way or the other inside of 15 seconds to play.

**Individual Scoring Performances:** Five different Crusaders have scored 20 or more points at least once this year, combining for 25 performances of 20+ points. Brandon Wood has led the way with 11 such games, while Cory Johnson has reached 20 points on eight occasions. Brandon McPherson has dropped 20 or more four times, and Ryan Broekhoff and Matt Kenney have each posted one game of at least 20 points.

What a Difference a Year Makes: Just one year ago, the Crusaders closed the year at 9-22 overall and 5-13 in HL play. This year, however, Valpo turned things around. The Crusaders already own 15 wins this year, including ten league victories. They also made quite a jump up the league standings, as after finishing last year in ninth place and being picked eighth this preseason, Coach Drew's squad finished tied for fourth place, its second upper-division finish in three seasons as a league member.


### HEAD COACH HOMER DREW

Dr. Homer Drew has built a championship legacy at Valpo and developed a program considered by many to be among the best at the NCAA Division I mid-major level. One of the longest-tenured head coaches in the country, the 2009-2010 season marks the seventh season in Drew's second stint at the helm of the Crusader program, and 21st season at Valpo overall.

Drew ranks seventh among active Division I head coaches in career victories with 602 wins; a number which places him 32nd all-time among coaches with at least 10 years of Division I coaching experience. Drew surpassed the 600-win milestone for his career during the 2008-09 campaign with a 71-47 victory over Loyola on Feb. 13, 2009. He also coached his 1,000th game overall as a head coach in Valpo's Horizon League Championship matchup with Wright State last year.







Men's Basketball Contact: Aaron Leavitt Aaron.Leavitt@valpo.edu 219.464.6953 (phone) \* 219.464.5762 (jax) 1009 Union Street \* Valparaiso, IN \* 46383 nnnv.valpoathletics.com

CRUSADER ALL-TIME LEADERS POINTS

	NAME	YEARS	POINTS
1.	Bryce Drew	1994-98	2,142
2.	Tracy Gipson	1989-93	1,785
3.	Dan Oppland	2002-06	1,780
4.	Lubos Barton	1998-02	1,675
5.	Raitis Grafs	1999-03	1,621
6.	Bruce Lindner	1967-70	1,539
7.	Dick Jones	1965-68	1,520
8.	Harry Bell	1984-88	1,508
9.	David Redmon	1992-95	1,470
10.	Jim Ford	1985-89	1,436
11.	John Wolfenberg	1970-73	1,430
12.	Jeff Simmons	1978-82	1,395
13.	Mike Jones	1986-90	1,378
14.	Milo Stovall	1998-02	1,345
15.	Chuck Kriston	1960-63	1,287
16.	Darryl Ashby	1974-78	1,247
17.	Lance Barker	1991-95	1,196
18.	Scott Anselm	1985-89	1,195
19.	Vern Curtis	1964-67	1,190
20.	Urule Igbavboa	2005-09	1,182

### REBOUNDS

	NAME	YEARS	BOARD
1.	Chris Ensminger	1992-96	910
2.	Raitis Grafs	1999-03	841
3.	Dan Oppland	2002-06	782
4.	Lubos Barton	1998-02	753
5.	Urule Igbavboa	2005-09	706
6.	Joaquim Gomes	2000-04	704
7.	John Wolfenberg	1970-73	702
8.	Jeff Simmons	1978-82	681
9.	Darryl Ashby	1974-78	662
10.	Harry Bell	1984-88	647
11.	Jim Ford	1985-89	641
12.	Ken Rakow	1964-67	622
13.	Wally Schultz	1970-73	584
14.	Bill Jenkins	1994-98	574
15.	Zoran Viskovic	1996-99	551
16.	Joel Oberman	1971-75	546
	Jon Robisch	1961-64	546
18.	Jim Stueve	1982-86	545
19.	Donald Bielke	1951-53	521
	Max Kipfer	1975-79	521
	STE	ALS	
	NAME	YEARS	STEALS
1.	Lubos Barton	1998-02	190
2.	Bryce Drew	1994-98	186
3.	Ali Berdiel	2001-06	176
4.	Scott Anselm	1985-89	174
5.	Milo Stovall	1998-02	165
6.	John McIlvain	1980-84	157

1993-98

1999-03

1989-93

2005-09

150

142

138

130

Jamie Sykes

Raitis Grafs

10. Jake Diebler

Tracy Gipson

8.

9.

**McPherson Sets a Record:** Fifth-year senior guard Brandon McPherson had a special confluence of events on Senior Night Friday against Butler When he stepped onto the court against the Bulldogs, McPherson played in his 128th career game, breaking former Crusader Raitis Grafs' career games played record of 127. McPherson played in 25 games as a freshman and then appeared in every game for the Crusaders as a sophomore (31) and junior (36). He took to the court five times last year in his first senior season before having to sit out the remainder of the season due to injury, and will be appearing in his 32nd game this season against Detroit.

Elsewhere on the Charts: McPherson's long, distinguished career also has placed him among the Crusaders' all-time best in a number of other categories. His 41.1% career 3-point percentage ranks seventh in Valpo history, while he has drained 158 career triples, eighth-most all time and just one shy of seventh place. He has handed out 311 assists, good for 11th all-time at Valpo and just five away from the top-ten, and has scored 1,169 career points, 13 points outside the Crusaders' top-20 scorers.

Wood Leads the Way: Redshirt sophomore guard Brandon Wood has proven to be among the most prolific scorers the Crusaders have seen in their D-I history, scoring 30 or more points twice already to join Bryce Drew and Dan Oppland as the only players in the last 15 years to score 30 multiple times in a career, including a Valpo D-I record 39 at Georgia Southern earlier this year. Wood, who currently paces the Horizon League with 17.5 points/game, also has reached at least 20 points on nine other occasions.

Johnson Among Most Accurate: Redshirt junior forward Cory Johnson is one of the most accurate shooters from the field in the nation. Johnson has connected on a 55.5% clip from the floor this season, good for 19th nationally and second in the Horizon League. In addition, he ranks fifth in the league in scoring (15.3 PPG) and seventh in rebounding (5.8 RPG), one of just two players league-wide to rank in the top ten of both categories. Last time out against #15/10 Butler, Johnson dominated the paint, leading all players with 28 points and ten rebounds for his second double-double of the year.

Kenney On a Roll: Freshman guard Matt Kenney has been on top of his game over Valpo's last four contests. In that stretch, Kenney is averaging 15.3 PPG on 59.4% FG/60% 3PT/70% FT. At Youngstown St., Kenney registered 15 points, including six straight in the final minute to put Valpo in the lead, eight rebounds and five steals off the bench, while also handing out five assists and committing just one turnover. Then against Loyola, he one-upped himself, smashing his career high with 27 points on 9-of-13 shooting and chipping in six rebounds and three assists. The freshman had a solid all-around performance against #15/10 Butler, going for eight points, four rebounds, three assists and two blocked shots.

Little Connects From Inside: It might seem backwards, but junior guard Howard Little, at just 6'3", is by far Valpo's best finisher inside the arc in Horizon League play. Little connected at a ridiculous 72.1% (49-of-68) rate on 2-point shots over Valpo's 18 league games en route to averaging 7.8 PPG in league action. He also has overcome his height disadvantage inside to be one of the Crusaders' best rebounders, averaging 4.0 RPG this year, third-best on the team.

Quickly: Valpo led Butler in all five speciality stat categories Friday (paint, off turnovers, 2nd chance, fast break, bench), the first time this season out of five occurrences that the Crusaders have lost a game in which they've led all five ... the loss was just Valpo's third of the year when leading at halftime (@Detroit, @Wright St.) ... Little earned his first start since Jan. 8 on Friday.

ADER	
LEADE	RS
ISTS	
	LEADE

	NAME	YEARS	ASTS
1.	Bryce Drew	1994-98	626
2.	John McIlvain	1980-84	582
3.	Ali Berdiel	2001-06	507
4.	Jarryd Loyd	2004-08	405
5.	Todd Smith	1985-89	368
6.	Scott Anselm	1985-89	360
	Lubos Barton	1998-02	360
8.	Jamie Sykes	1993-98	359
9.	Rob Cavanaugh	1990-94	329
10.	Tracy Gipson	1989-93	316
11	Brandon McPherson	2005-pres.	311
11.	Diandon Micr neison	2005-pies.	511
11. 12.	Milo Stovall	1998-02	295
12.		1	
12. 13.	Milo Stovall	1998-02	295
12. 13.	Milo Stovall Jared Nuness	1998-02 1997-02	295 290
12. 13. 14.	Milo Stovall Jared Nuness Tim Hostetler	1998-02 1997-02 1974-78	295 290 284
12. 13. 14. 15. 16.	Milo Stovall Jared Nuness Tim Hostetler Greg Tonagel	1998-02 1997-02 1974-78 1998-04	295 290 284 280
12. 13. 14. 15. 16.	Milo Stovall Jared Nuness Tim Hostetler Greg Tonagel Ron Howard	1998-02 1997-02 1974-78 1998-04 2003-06	295 290 284 280 247
12. 13. 14. 15. 16. 17.	Milo Stovall Jared Nuness Tim Hostetler Greg Tonagel Ron Howard Jake Diebler	1998-02 1997-02 1974-78 1998-04 2003-06 2005-09	295 290 284 280 247 225
<ol> <li>12.</li> <li>13.</li> <li>14.</li> <li>15.</li> <li>16.</li> <li>17.</li> <li>18.</li> </ol>	Milo Stovall Jared Nuness Tim Hostetler Greg Tonagel Ron Howard Jake Diebler Mike Jones	1998-02 1997-02 1974-78 1998-04 2003-06 2005-09 1986-90	295 290 284 280 247 225 217

### FIELD GOAL PCT.

	NAME	YEARS	FG%	
1.	Zoran Viskovic	1996-99	59.5%	
2.	Ivan Vujic	1998-00	56.3%	
3.	Raitis Grafs	1999-03	55.7%	
4.	Urule Igbavboa	2005-09	53.6%	
5.	Chris Ensminger	1992-96	52.3%	
6.	Morris Smith*	1979-81	52.2%	
7.	Dan Oppland	2002-06	51.7%	
8.	Jeff Simmons	1978-82	51.5%	
9.	Bill Jenkins	1994-98	50.4%	
10.	Anthony Allison	1994-96	50.1%	
Minimum 500 field goal attempts				
* - Failed to meet min. attempts requirement, bu				
	retains position when given minimum			

	HREE-PC		
	NAME	YEARS	3PT%
1.	Samuel Haanpää	2006-08	44.5%
2.	Bryce Drew	1994-98	43.5%
	Shawn Huff	2004-08	43.5%
4.	Lance Barker	1991-95	42.8%
5.	Seth Colclasure	2002-06	42.6%
6.	Rob Cavanaugh	1990-94	42.3%
7.	Brandon McPherson	2005-pres.	41.1%
8.	Casey Schmidt	1992-94	41.0%
9.	Mike Jones	1986-90	40.9%
10.	Scott Anselm	1985-89	39.1%
	Minimum 150	career attempts	



Men's Basketball Contact: Aaron Leavitt Aaron.Leavitt@valpo.edu 219.464.6953 (phone) \* 219.464.5762 (fax) 1009 Union Street \* Valparaiso, IN \* 46383 www.valpoathletics.com

#### TEAM COMPARISON **GAME-BY-GAME** DATE SCORE W/L FG-FGA PCT 3FG-FGA PCT VALPO UDM **OPPONENT** FT-FTA PCT REB ASST TO at Ball State 11/1388-78 27-63 .429 7-22 .318 17-24 .708 29 L 18 9 Record 15-16 18-13 11/15 at #6/4 UNC 88-77 L 29-67 .433 12-27 .444 7-10 .700 23 14 9 IU-South Bend 11/19 78-56 W 26-51 .510 7-19 .368 19-29 .655 38 13 19 **Points Scored** 73.0 69.6 at #2/2 Mich. St. 11/22 90-60 L 21-64 .328 4-23 .174 14-21 .667 31 12 9 Points Allowed 73.8 65.5 at Georgia Southern 11/27 97-89 W 31-55 9-17 .529 26-32 19 .564 .813 34 23 11/28 L 23-60 .383 9-27 .333 .692 31 16 14 First Half Pts. 33.4 32.8 vs. Troy 80-64 9-13 vs. Ark.-Fort Smith 11/29 8-17 86-74 W 35-60 .583 .471 8-14 .571 34 24 11 Second Half Pts. 39.5 36.4 at #23/20 Butler \* 12/5 84-67 L 24-45 .533 7-15 .467 12-15 .800 20 14 15 at #5/5 Purdue 12/986-62 L 19-45 .422 5-18 .278 19-24 .792 28 9 18 **FG%** 47.0% 45.9% Toledo 12/12 81-49 W 31-59 .525 12-23 .522 7-13 .538 34 18 9 Opp. FG% 45.2% 41.3% Concordia 12/19 83-57 W 33-62 .532 8-19 .421 9-15 .600 45 27 19 at IPFW 12/22 75-72 L 25-50 .500 5-17 .294 17-27 .630 36 9 18 3-pt. % 37.1% 34.3% 77-57 at Akron 12/27L 18-40 .450 6-16 375 15-21 .714 22 5 18 *Opp. 3-pt. %* 37.8% 31.2% Milwaukee \* 12/31 55-54 W 20-51 .392 7-15 .467 .800 31 10 8-10 15 Free Throw % 71.0% Green Bay \* 1/264-58 L 18-48 .375 4-17 .235 18-23 .783 31 10 13 64.4% at Detroit 77-67 26-51 .510 7-15 .467 8-11 .727 26 1/8L 14 17 **Total Rebounds** 32.5 36.2 at Wright St. \* 1/10 59-57 22-45 9-18 .571 19 .489 .500 31 L 4-7 15 Youngstown St. \* W 25-58 .431 8-18 .444 12-16 35 12 10 1/1470-66 .750 Offensive Rebs. 10.2 12.1 W Cleveland St. \* 78-71 29-51 8-20 .400 12-22 34 1/16.569 .545 20 16 -0.8 +3.9Reb. Margin at UIC \* W 17 - 53.321 4-21 .190 26-34 .765 41 10 1/2164 - 5814 W 31-60 at Lovola \* 1/23.517 11-21 .524 13-15 43 19 11 Assists 14.9 13.8 86-67 .867 at Milwaukee \* 1/2985-82 L. 29-61 475 12 - 31387 12 - 20600 38 18 8 **Turnovers** 14.0 15.6 at Green Bay \* 1/3184-79 W 27-46 .587 .500 .760 24 11 - 2219 - 2520 12 Wright St. \* 2/475-71 L 22-53 .415 4-22 .182 23-32 .719 40 10 11 **TO** Forced 15.8 13.4 W Detroit \* 2/674-70 24 - 54.444 7-25 .280 19-22 .864 38 13 17 7.1 7.8 Steals UIC\* 2/883-82 W 30-54 .556 10-25 .400 13-21 .619 34 15 18 at Cleveland St. \* 2/11I. 31 80-71 26-55 .473 7-20 350 12-21 571 6 13 Blocks 2.2 3.9 at Youngstown St. \* 2/13 77-75 W 28 - 57491 10 - 18556 11-19 579 26 21 9 19.9 18.9 Fouls W Lovola \* 2/1784-73 29-58 .500 7-20 .350 19-23 .826 34 20 11 at Bowling Green 2/2087-70 L 26-56 .464 6-20 .300 12-15 .800 28 18 18 Home Attendance 2,863 2,536 #15/10 Butler \* 2/2674-69 L 23-59 .390 4-25 .160 19-24 .792 36 10 14

#### 2009-10 TEAM MILESTONES Southern

Southern


Most points	97, at Georgia Sout
Fewest points	55, Milwaukee
Most points allowed	90, at Michigan St.
Fewest points allowed	49, Toledo
Highest FG percentage	.587, at Green Bay
Lowest FG percentage	.321, at UIC
Highest opponent FG percentage	.578, at Ball St.
Lowest opponent FG percentage	.310, Concordia
Most three-pointers made	12, three times
Most three-pointers attempted	31, at Milwaukee
Most three-point makes allowed	13, at Milwaukee
Fewest three-point makes allowed	1, Toledo
Most free throws made	26, twice
Most free throws attempted	34, at UIC
Most free throw makes allowed	32, at Ball St.
Fewest free throw makes allowed	7, Milwaukee
Most rebounds	45, Concordia
Most offensive rebounds	19, at UIC
Fewest rebounds	20, at Butler
Most rebounds allowed	45, at Michigan St.
Fewest rebounds allowed	21, at Butler
Most assists	27, Concordia
Fewest assists	5, at Akron
Most turnovers	19, four times
Fewest turnovers	8, at Milwaukee
Most turnovers forced	20, at Georgia Sout
Fewest opponent turnovers	9, six times
Most fouls	30, at Ball St.
Fewest fouls	12, Cleveland St.

### 2009-10 INDIVIDUAL MILESTONES

Most points, game	39, Wood at Georgia Southern
Most points, half	21, twice (M.R. Wood at GB [2nd])
Highest FG% (min. 5 att.)	.857, Little at YSU
Highest 3PT% (min. 3 att.)	1.000, Johnson at Detroit
Highest FT% (min. 4 att.)	1.000, 16 times (M.R. Broekhoff Butler)
Most rebounds	14, Little at Loyola
Most assists	8, McPherson at YSU
Most turnovers	7, Johnson at IPFW
Most steals	5, twice (M.R. Kenney at YSU)
Most blocks	4, Kenney Detroit
Most minutes played	37, three times (M.R. Johnson at YSU)

### VAL PO'S RECORD WHEN

Shooting better than opp.	13-3
Shooting worse than opp.	2-11
Leading at halftime	12-3
Trailing at halftime	2-12
Outrebounding opp.	7-3
Outrebounded by opp.	7-12
Scoring 75+ points	11-3
Scoring 70-74 points	2-3
Scoring 60-69 points	1-6
Scoring less than 60	1-3
Committing more TOs	9-10
Committing fewer TOs	6-5
Game decided by 5 or less pts.	6-5
Game decided by 6-10 pts.	3-4
Game decided by 11-15 pts.	2-1
Game decided by 15+ pts.	4-5
Making more threes than opp.	7-7



Men's Basketball Contact: Aaron Leavitt Aaron.Leavitt@valpo.edu 219.464.6953 (phone) \* 219.464.5762 (fax) 1009 Union Street \* Valparaiso, IN \* 46383 www.valpoathletics.com



### #1 MICHAEL ROGERS

### Guard \* Junior \* 6'6" Kingston, Jamaica/ **Redemption** [N.Y.] Christian

- Has appeared in all 31 games this season, making 21 starts

- Tallied 12 points 2/10 at Cleveland St. while also matching season high with three assists

- Scored season-high 13 points and made a number of big plays down the stretch 2/6 in win over Detroit - Posted 11 points, including a pair of 3-pointers, and four rebounds in win 1/21 at UIC

- Surpassed 500-point milestone for his career with a quartet of 3-pointers 1/10 at Wright St.
- Came off bench with 11 points, five rebounds and
- season-high three assists 12/19 vs. Concordia - Connected on three trifectas en route to 12 points

12/5 at #23/20 Butler



### #4 CORY **JOHNSON**

### Forward \* Sr./Jr. \* 6'7" **Duluth, Minn/Duluth East** [lowa State]

- Only Crusader to start all 31 games this year - Ranks among league's best in scoring (5th, 15.3), rebounding (7th, 5.8) and field goal pct. (2nd, .555), ranking among top-25 nationally in the latter category - Connected at a .567 (17-of-30) clip from 3PT in league play after going 0-for-4 from deep out of league - Has scored in double figures 27 times, including 20 or more points on eight occasions

- Paced Crusaders in rebounding in 14 games

- Posted game highs of 28 points and ten rebounds last time out against #15/10 Butler

- Scored 20 points on 8-of-10 shooting and hit goahead 3-pointer 1/31 at Green Bay
- Hit first three 3-pointers of season in 10-of-16 effort en route to career-best 31 points 1/8 at Detroit - Scored 26 points 11/29 vs. Arkansas-Fort Smith

	Opponent at Ball St. at #6/4 UNC IU-South Bend at #2/2 MSU at Ga. Southern vs. Troy vs. ArkFort Smith at #23/20 Butler at #5/5 Purdue Toledo	12/5 12/9 12/12	GS * *	12 20 20 22 14 10 14 25 16 15	FG-FGA 2-3 0-3 1-5 2-7 1-2 0-2 4-4 4-6 3-6 3-6	<b>3FG-FGA</b> 0-0 0-3 1-4 0-4 1-1 0-2 1-1 3-4 1-3 3-4	2-2 0-0 1-2 0-0 4-4 0-0 0-0 1-2 0-0 0-0	O-D 0-2 0-1 2-4 3-1 0-1 0-0 0-1 1-1 0-2 2-1	REB 2 1 6 4 1 0 1 2 2 3	<b>PF</b> 0 1 0 1 0 1 2 3 0	<b>A</b> 1201001211	<b>TO</b> 0 2 2 2 1 1 1 2 0	<b>Blk</b> 0 0 0 0 0 0 1 0 0	<b>Stl</b> 1 2 0 0 1 3 0 0 0	Pts 6 0 4 4 7 0 9 12 7 9
	Concordia (Wis.) at IPFW at Akron Milwaukee Green Bay at Detroit at Wright St.	12/22 12/27 12/31 1/2 1/8 1/10	* * * *	21 10 15 34 28 32 24	4-8 1-1 0-2 4-10 1-4 2-6 4-7	2-4 0-0 0-1 0-2 1-3 1-2 4-6	1-2 0-0 1-2 0-0 0-0 0-0 0-0	2-3 1-0 0-1 0-2 0-1 1-2 1-0	5 1 2 1 3 1	2 4 2 3 3 1	3 0 1 1 1 0	2 1 3 1 3 3	0 1 0 0 0 0	1 0 1 0 0	11 2 1 8 3 5 12
	Youngstown St. Cleveland St. at UIC at Loyola at Milwaukee at Green Bay Wright St.	1/14 1/16 1/21 1/23 1/29 1/31 2/4	* * * * *	28 17 23 20 20 15 14	2-7 0-3 4-7 2-4 2-5 0-2 0-1	0-1 0-1 2-3 1-2 1-4 0-2 0-0	0-0 1-2 0-0 0-0 0-0 0-0	4-2 2-1 1-3 1-1 0-4 0-1 1-1	6 3 4 2 4 1 2	1 0 2 4 3 1 0	0 1 0 0 1	0 3 0 1 0 0	2 0 0 0 0 0	1 0 1 0 1 0	4 11 5 5 0 0
-	Detroit UIC at Cleveland St. at Youngstown Si Loyola at Bowling Green #15/10 Butler	2/6 2/8 2/11 t.2/13 2/17	* * * * *	28 15 29 6 16 19 21	5-8 2-3 5-8 0-1 1-4 1-2 0-4	2-5 1-2 1-3 0-1 1-2 0-0 0-4	1-3 1-2 1-1 0-0 0-0 0-0 0-0	0-2 0-1 0-2 0-2 1-4 0-5 1-4	12122555	3 1 4 1 2 4	1 0 3 0 2 0 3	3 3 3 1 1 2 0		0 1 0 0 0 1 2	13 6 12 0 3 2 0
	2009-2010 Pct./Per Game CAREER Pct./Per Game	2/20	31-21 93-56	603 19.5	60-141 .426 218-498 .438	27-74 .365 74-226 .327	15-24 .625 61-95 .642	24-56 100-231	80 2.6	4 53 140	27 0.9 83 0.9	42 124	4 11	2 17 60	162 5.2 571 6.1
		Se	ason	High	ns				Care	er H	ighs				

	36	ason	Tugu	15				Care		ngns				
Points			13, D	etroit (2/6	/10)	Point	s		23	, Maria	n (11/	15/08)		
Rebound	ls	6	twice (	M.R. 1/14	/10)	Rebo	unds		15, 1	Vright	St. (1/	10/09)		
Assists	3			M.R. 2/26		Assis	ts					24/09)		
FG Mad				M.R. 2/11		FG M	lade					15/08)		
3Pt Mad				nt St. (1/10)		3Pt N						(1/08)		
				ern (11/27)		FT M		4 Fo				27/09		
r i Mad	e 4, at C	Jeorgi	a South	eni (11/2)	/09)	1.1.1	laue	4,10	un um	105 (191.	K. 11/	21/09)		
0	Data	00	N/1:	FG-FGA	3FG-FGA		0.0	REB	PF		то	DU.	041	Dte
Opponent at Ball St.	<b>Date</b> 11/13	GS	35	9-14	0-1	3-8	о-р 4-5	9	2	<b>A</b> 0	<b>TO</b> 2	Blk 0	Stl 3	<b>Pts</b> 21
at #6/4 UNC	11/15	*	29	3-14	0-1	1-1	3-2	5	4	4	3	0	1	7
IU-South Bend	11/19	*	34	6-9	0-0	4-6	4-8	12	2	1	1	2	2	16
at #2/2 MSU	11/22	*	30	6-14	0-0	4-0	1-1	2	1	1	2	0	0	16
	11/27	*	16	4-9	0-0	6-7	3-2	5	5	2	2	ŏ	õ	14
vs. Troy	11/28	*	23	4-10	0-0	3-4	5-3	8	1	0	1	1	ŏ	11
vs. ArkFort Smith		*	34	12-16	0-0	2-5	4-5	ğ	2	2	3	3	ŏ	26
at #23/20 Butler	12/5	*	27	6-8	0-0	5-5	1-4	5	4	2 2	2	õ	ŏ	17
at #5/5 Purdue	12/9	*	27	3-7	0-1	5-6	2-2	4	4	2	2	õ	5	11
Toledo	12/12	*	26	7-10	0-0	1-3	3-6	9	1	1	ō	1	3	15
Concordia (Wis.)	12/19	*	21	9-13	0-0	2-2	2-3	5	0	1	2	2	2	20
at IPFW `	12/22	*	34	7-9	0-0	8-13	4-4	8	4	0	7	0	1	22
at Akron	12/27	*	27	4-6	0-0	3-4	0-2	2	2	0	3	0	1	11
Milwaukee	12/31	*	29	2-8	0-0	1-1	0-5	5	3	0	2	0	2	5
Green Bay	1/2	*	28	3-6	0-0	8-9	1-2	3	5 2	0	3	1	0	14
at Detroit	1/8	*	37	10-16	3-3	8-10	3-2	5		2	1	1	1	31
at Wright St.	1/10	*	33	7-9	2-2	1-3	3-6	9	2	1	5	1	1	17
Youngstown St.	1/14	*	33	4-11	1-2	1-2	1-5	6	1	2	3	0	1	10
Cleveland St.	1/16	*	33	4-7	2-3	5-10	1-6	7	3	0	2	2	1	15
at UIC	1/21	*	32	2-5	0-1	5-6	6-6	12	2	4	6	1	1	9
at Loyola	1/23	*	26	4-10	1-1	3-3	2-2	4	1	5 1	1	0 1	0 1	12
at Milwaukee	1/29	*	30 32	8-11	2-3	3-6 1-2	3-4 1-1	7 2	4 4			1	0	21 20
at Green Bay	1/31 2/4	*	32 29	8-10 5-9	3-4 0-3	6-8	0-2	2	4	3 0	3 1	0	0	20 16
Wright St. Detroit	2/4 2/6	*	29	5-9 3-5	0-3	6-6	1-5	6	4 5	5	2	0	1	10
UIC	2/8	*	20	5-8	1-1	0-0	1-3	4	5	1	2	0	1	11
at Cleveland St.	2/0	*	17	2-7	1-1	2-6	2-4	6	2	1	2	0	0	7
at Youngstown St		*	37	8-17	0-1	3-5	0-1	1	2	2	4	0	Ő	19
Loyola	2/17	*	36	4-6	0-0	3-4	1-3	4	3	1	1	0	1	11
at Bowling Green		*	32	3-10	0-0	 4-6	1-3	4	2	2	2	0	3	10
#15/10 Butler	2/26	*	35	9-17	1-3	9-10	4-6	10	4	1	3	ŏ	ŏ	28
											-			

Loyola 2/17 at Bowling Green 2/20 3-43-10 0-0 4-6 9-10 32 35 #15/10 Butler 116-170 67 .682 2009-2010 31-31 917 171-308 29.6 .555 17-34 Pct./Per Game Season Highs Points

3Pt Made

FT Made


	Scason ringins
Points	31, at Detroit (1/8/10)
Rebounds	12, twice (M.R. 1/21/10)
Assists	5, twice (M.R. 2/6/10)
FG Made 1	2, vs. ArkFort Smith (11/29/09)
3Pt Made	3, twice (M.R. 1/31/10)
FT Made	9, Butler (2/26/10)

-4 -6 10	1-3 1-3 4-6	4 4 10	3 2 4	1 2 1	1 2 3	0 0 0	
-170 82	67-113	180 5.8	86	47 1.5	75	17	
	Care	er Hi	ighs	(at V	alpo)	)	
Poin	ts		31,	at Det	roit (1	/8/10)	
Rebo	ounds		12, tv	vice (M	.R. 1/	21/10)	
Assis	sts		5, 1	twice (1	M.R. 2	/6/10)	
FG N	Made 12	, vs. A	rkFo	rt Smit	h (11/	29/09)	

3, twice (M.R. 1/31/10)

9, Butler (2/26/10)

32 475 15.3



Men's Basketball Contact: Aaron Leavitt Aaron.Leavitt@valpo.edu 219.464.6953 (phone) \* 219.464.5762 (fax) 1009 Union Street \* Valparaiso, IN \* 46383 www.valpoathletics.com



### #5 **CAMERON** WITT

### Forward \* Sophomore \* 6'9" Launceston, Tasmania, Australia/Launceston

- Has appeared in 29 of Valpo's 31 games this year - Scored six points and grabbed three rebounds 2/6 in win over Detroit

- Integral part of Crusader win 1/23 at Loyola, scoring five points and grabbing a season-best six rebounds in 14 minutes

- Played key 11 minutes in first half 12/31 against Milwaukee, tying for team-high honors with five rebounds

- Posted season-best six points 11/28 vs. Troy

- Saw a season-high 19 minutes of action 11/15 at #6/4 North Carolina

- Matched career best with four assists against the Tar Heels



## #10 **BRANDON McPHERSON**

### Guard \* 5th/Sr. \* 6'1" Indianapolis, Ind./ Lawrence North

- Has appeared in all 31 games this year, making 25 starts, and has 128 career GP, most all-time at Valpo - Fifth-year senior became 29th player in Valpo history to pass 1,000 career points 1/16 against Cleveland St., and now has 1,169 career points, 22nd all-time - Currently fourth in league in 3-point percentage (.417) - Seventh in Crusader history in career 3-point percentage (.411); eighth in 3-pointers made (158)

- Has scored in double figures 18 times on the year and has paced the Crusaders in scoring size the - Set a new cores. - Set a new career high with 25 points 11/19 against IU-South Bend, including five 3-pointers

					1								
Opponent Date	GS	Min	FG-FGA	3FG-FGA	FT-FTA	O-D	REB	PF	Α	то	Blk	Stl	Pts
at Ball St. 11/13		11	0-2	0-1	0-0	0-1	1	4	1	0	0	0	0
at #6/4 UNC 11/15		19	0-3	0-0	0-0	0-1	1	3	4	1	1	0	0
IU-South Bend 11/19		2	0-0	0-0	0-0	0-0	0	2	0	2	0	0	0
at #2/2 MSU 11/22		7	0-2	0-0	0-0	0-0	0	3	0	0	0	0	0
at Ga. Southern 11/27		13	1-4	0-0	0-0	0-1	1	4	1	1	0	1	2
vs. Troy 11/28		14	3-6	0-0	0-0	0-3	3	5	2	3	0	0	6
vs. ArkFort Smith 11/29		2	1-2	0-0	0-0	0-0	0	1	0	0	0	0	2
at #23/20 Butler 12/5					Die	d Not F	Play						
at #5/5 Purdue 12/9		11	0-0	0-0	0-0	1-1	2	1	0	2	0	0	0
Toledo 12/12		14	1-3	0-0	0-0	0-2	2	4	1	1	1	0	2
Concordia (Wis.) 12/19		9	1-3	0-0	0-0	1-1	2	4	0	2	0	0	2
at IPFW 12/22		1	0-0	0-0	0-0	0-1	1	0	0	0	0	0	0
at Akron 12/27	*	13	0-1	0-0	0-0	0-1	1	5	0	1	0	0	0
Milwaukee 12/31		11	1-2	0-0	0-0	3-2	5	1	0	2	1	0	2
Green Bay 1/2		15	2-4	0-0	0-1	1-3	4	1	0	1	0	0	4
at Detroit 1/8						d Not F	Play						
at Wright St. 1/10		5	0-0	0-0	0-0	0-1	1	0	0	0	0	0	0
Youngstown St. 1/14		6	1-2	0-0	0-0	0-1	1	4	0	0	0	0	2
Cleveland St. 1/16		6	1-2	0-0	0-0	1-1	2	0	0	1	0	0	2
at UIC 1/21		9	0-1	0-0	0-0	0-0	0	2	0	0	0	0	0
at Loyola 1/23		14	1-2	0-0	3-4	4-2	6	2	0	2	1	0	5
at Milwaukee 1/29		10	2-3	0-0	1-1	0-1	1	1	0	0	0	0	5
at Green Bay 1/31		7	0-0	0-0	0-0	0-0	0	1	0	0	1	0	0
Wright St. 2/4		9	2-4	0-0	0-0	1-0	1	3	0	2	0	0	4
Detroit 2/6		8	2-3	0-0	2-2	3-0	3	5	0	3	1	0	6
UIC 2/8		10	0-1	0-0	1-4	0-2	2	4	2	3	0	0	1
at Cleveland St. 2/11		2	0-0	0-0	0-0	0-0	0	0	0	0	0	0	0
at Youngstown St.2/13		3	0-1	0-0	0-0	0-0	0	0	0	2	0	0	0
Loyola 2/17		2	0-1	0-0	0-0	0-0	0	0	0	0	0	0	0
at Bowling Green 2/20		1	0-0	0-0	0-0	0-0	0	1	0	0	0	0	0
#15/10 Butler 2/26		2	0-1	0-0	0-0	0-0	0	1	0	1	Ō	0	0
2009-2010	29-1	236	19-53	0-1	7-12	15-25	40	62	11	30	6	1	45
Pct./Per Game		8.1	.358	.000	.583		1.4		0.4				1.6
	60-10	652	82-187	3-21	23-44	40-56		127	26	65	19	4	190
Pct./Per Game		10.9	.439	.143	.523		1.6		0.4				3.2
												_	

#### Season Highs Points 6, twice (M.R. 2/6/10) 6, at Loyola (1/23/10) 4, at North Carolina (11/15/09) Rebounds Assists FG Made

None

3, at Loyola (1/23/10)

Youngstown St. (1/14/10

5, twice (M.R. 1/29/10)

7, Wright St. (2/4/10)

3Pt Made

FT Made

FG Made

3Pt Made

FT Made

O at at U at at vs at at TCC at at MG at at YCC at at at

at W D U at L at at #1

	Career Highs
Points	16, Marian (11/15/08)
Rebounds	7, twice (M.R. 2/18/09)
Assists	4, twice (M.R. 11/15/09)
FG Made	8, Marian (11/15/08)
3Pt Made	1, three times (M.R. 2/7/09)
FT Made	3, three times (M.R. 1/23/10)

Opponent	Date			FG-FGA	3FG-FGA		O-D	REB	PF	Α	то	Blk	Stl	Pts
t Ball St.	11/13		29	2-7	1-4	6-7	1-2	3	2	6	1	0	0	11
t #6/4 UNC	11/15		31	7-14	4-6	2-2	0-2	2	4	0	1	0	1	20
U-South Bend	11/19		28	7-9	5-6	6-8	0-1	1	3	2	4	0	1	25
t #2/2 MSU	11/22		28	3-10	2-5	1-2	0-2	2	4	3	1	0	0	9
	11/27		33	3-7	2-3	2-2	1-2	3	4		4	0	2	10
s. Troy	11/28	)	20	2-5	2-5	0-0	0-1	1	1	3	2	0	1	6
s. ArkFort Smith		) *	31	6-12	4-8	2-2	0-2	2	2	4	2	0	1	18
t #23/20 Butler	12/5		31	2-6	0-1	2-2	2-0	2	1	3	4	0	2	6
t #5/5 Purdue	12/9		25	1-2	0-1	2-2	0-0	0	2	1	1	0	0	4
oledo	12/12		24	5-13	3-8	2-2	0-1	1	3	3	1	0	0	15
Concordia (Wis.)		,	23	3-8	1-3	1-2	0-5	5	4	1	0	1	0	8
t IPFW	12/22		31	3-10	0-3	2-2	0-1	1	5 1	2 0	3	0	0	8
t Akron	12/27		23	2-4	1-3	3-3	0-2	2	1			0	0	8 8 3
Ailwaukee	12/31		21	1-5	0-1	1-2	0-0	0	2	3	1	1	1	3
Green Bay	1/2		20	2-6	1-3	2-2	0-1	1	3 3	4	1	0	0	7
t Detroit	1/8		21	1-5	0-3	0-0	0-0	0		1	3 2	0	0	2 7
t Wright St.	1/10	*	26	3-6	1-2	0-0	0-1	1	4	1	2	0	0	
oungstown St.	1/14	÷	32	9-16	4-6	0-0	0-3	3	3 2	2 2 2	0	0	3 1	22
Cleveland St.	1/16	÷	29	8-11	2-4	3-3	0-0	0		2	3	0		21
t UIC	1/21	*	29	3-6	0-2	4-6	2-3	5	1		1	0	2	10
t Loyola	1/23	*	31	4-8	2-4	0-0	0-4	4	1	4	2	0	0	10
t Milwaukee	1/29		29	5-10	5-7	2-3	0-3	3	5	4	1	0	1	17
t Green Bay	1/31	*	30	4-8	2-4	1-1	0-2	2	0	6	2	0	0	11
Vright St.	2/4		27	4-10	2-4	7-7	2-0	2	1	3	3 2	0	1	17
Detroit	2/6		27	4-9	2-5	2-2	0-2	2	2	2	2	0	0	12
JIC	2/8	÷	28	4-8	1-5	6-6	1-4	5 3	3 3 2 2	5	22	0	0	15
t Cleveland St.	2/11	*	24	6-10	3-5	2-2	1-2	3	3	1	2	0	0	17
it Youngstown S		*	34	2-8	2-3	1-3	1-3	4	2	8	0	0	1	7
oyola	2/17	*	29	4-9	0-4	0-0	1-1	2		6	3	0	0	8
t Bowling Green		*	35	7-12	1-6	1-1	1-1	2	5	7	1	1	2	16
15/10 Butler	2/26	Ŷ	33	4-7	0-3	6-10	0-2	2	4	1	4	0	3	14
009-2010		31-25		121-261	53-127	69-84	13-53		82	96	59	3	23	364
Ct./Per Game		400.00	27.8		.417	.821	E4 040	2.1	000	3.1	004	40	~7	11.7
CAREER Pct./Per Game		128-83	24.2	401-850	.411	209-268	51-212	2.1	292	311 2.4	201	13	67	1169 9.1
CL/Fer Game			24.2	.472	.411	.700		2.1		2.4				9.1
	Se	eason 1	High	15				Care	er H	ighs				
Points				JSB (11/19,	(00)	Poin	ts				B (11/:	19/09)		
	1	5 three												
Rebound				s (M.R. 2/8,			ounds					/1/07)		
Assists	8	, at Your	igstow	rn St. (2/13,	/10)	Assis	sts		-9, M	arquett	e (11/2	27/06)		

FG Made


3Pt Made

FT Made

Youngstown St. (1/14/10)

8, twice (M.R. 12/23/06

5, four times (M.R. 1/29/10)



Men's Basketball Contact: Aaron Leavitt Aaron.Leavitt@valpo.edu 219.464.6953 (phone) \* 219.464.5762 (jax) 1009 Union Street \* Valparaiso, IN \* 46383 nvnv.valpoathletics.com



### #14 HOWARD LITTLE

### Guard \* Junior \* 6'3" Chicago, III./Stoneridge [Calif.] School

- Has appeared in all 31 of Valpo's games this season, making 13 starts

- Hitting at 72.1% (49-of-68) from inside the arc in HL-only games

- Has scored in double figures ten times this year, including three of the last four games

- Has scored season-best 15 points twice this year, both times vs. Loyola; also registered first career double-double 1/23 against Ramblers with 14 boards - Hit 6-of-7 from the floor, including both his 3-point attempts, for 14 points 2/13 in win at YSU

Surpassed 500 points for his career 1/21 at UIC
Leads Crusaders in steals (1.3/game); ranks third on squad in rebounding (4.0/game)



## #20 TOMMY KURTH

Points

Assists

Rebounds

15, twice (M.R. 2/17/10)

5, twice (M.R. 1/16/10)

### Guard \* Freshman \* 6'1" Osceola, Ind./ Penn

- Freshman has appeared in 30 games this year, starting on 22 occasions

- Connected on a pair of 3-pointers 1/31 at Green Bay to match season-high six points

- Matched season-best with five assists 1/16 in win over Cleveland State

- Pulled down a career-best six rebounds at IPFW 12/22

- Handed out four assists and registered four steals 12/19 against Concordia

- Knocked down a pair of triples for six points 12/5 at Butler

- Dished out five assists without committing a turn-over in first career game 11/13 at Ball State

					upounne							
Opponent at Ball St.         Date 11/13           at #6/4 UNC         11/13           at #6/4 UNC         11/13           IU-South Bend         11/19           at #2/2 MSU         11/22           at Ga. Southern         11/27           at #2/2 MSU         11/22           at Ga. Southern         11/27           vs. ArkFort Smith         11/29           at #23/20 Butler         12/12           Concordia (Wis.)         12/12           at #Soright St.         12/10           Green Bay         1/2           at Detroit         1/8           at Wright St.         1/10           Youngstown St.         1/13           UIC         2/8           at Cleveland St.         2/11           at Youngstown St.         2/13           Loyola         2/17           at Bowling Green         2/20           2009-2010         Pct./Per Game           CAREER         Pct./Per Gam	* * * * * * * * * * * * * * * * * * * *	20 15 15 26 24 13 30 31 52 4 24 24 26 27 14 30 31 52 4 24 26 27 14 30 20 17 20 17 20 25 11 20 26 24 24 24 27 13 20 20 24 24 20 20 20 20 20 20 20 20 20 20 20 20 20	FG-FGA 4-6 1-6 5-9 1-4 2-3 1-6 3-7 6-10 0-3 2-5 1-4 2-5 2-4 1-3 2-5 2-4 1-3 2-5 2-4 1-3 2-5 2-4 3-3 1-3 2-4 3-7 7-11 2-3 2-3 1-2 2-3 1-6 3-7 6-10 0-3 2-5 2-5 4-6 1-6 2-8 6-10 6-10 0-3 2-5 2-5 1-4 2-5 2-5 1-4 2-5 2-5 1-4 2-5 2-5 1-4 2-5 2-5 1-4 2-5 2-5 1-4 2-5 2-5 1-4 2-5 2-5 1-4 2-5 2-5 1-4 2-5 2-5 1-4 2-5 2-5 1-4 2-5 2-5 1-4 2-5 2-5 1-4 2-5 2-5 2-4 2-5 2-5 1-4 2-5 2-5 2-4 2-5 2-5 2-5 2-4 2-5 2-5 2-5 2-5 2-4 2-5 2-5 2-5 2-4 2-5 2-5 2-5 2-5 2-4 2-5 2-5 2-5 2-4 2-5 2-5 2-4 2-5 2-5 2-5 2-4 2-5 2-5 2-4 2-5 2-4 2-5 2-5 2-4 2-5 2-5 2-4 2-5 2-5 2-4 2-5 2-5 2-4 2-5 2-5 2-4 2-5 2-5 2-4 2-5 2-5 2-5 2-4 2-5 2-5 2-4 2-5 2-5 2-4 2-5 2-4 2-5 2-5 2-4 2-5 2-5 2-4 2-5 2-4 2-5 2-5 2-4 2-5 2-5 2-4 2-5 2-4 2-5 2-4 2-5 2-4 2-5 2-4 2-3 2-4 2-5 2-5 2-4 2-5 2-4 2-7 2-3 2-4 2-7 2-3 2-4 2-7 2-7 2-7 2-7 2-7 2-7 2-7 2-7 2-7 2-7	<b>3FG-FGA</b> 2-3 0-2 0-2 0-2 0-2 0-2 2-2 0-2 1-2 0-2 1-2 0-2 0-2 0-2 0-2 0-1 0-1 0-0 0-1 0-0 0-1 0-1 0-0 0-1 0-1	<u>^</u>	4.0	<b>PF</b> 5 3 2 1 3 0 4 1 4 1 2 5 2 1 5 1 3 1 2 3 1 4 5 2 1 2 4 3 1 2 4 <b>78</b>	<b>A</b> 0 0 2 3 4 0 3 3 0 0 5 0 2 0 1 2 1 0 5 2 3 0 0 3 0 1 0 2 2 4 1 <b>496 1.1</b>	<b>TO</b> 1 1 0 0 2 1 1 1 3 0 3 1 4 1 3 1 0 0 1 1 1 1 0 0 0 1 0 0 3 31 4 1 3 1 0 0 1 1 1 1 0 0 0 1 0 0 3 32 105	Blk 1 0 0 0 0 0 0 0 0 0 0 0 0 0	<b>Stil</b> 2 1 2 3 4 1 2 1 1 1 0 1 0 0 3 2 1 0 0 3 3 0 0 0 0 1 0 3 3 1 1 <b>40</b>	$\begin{array}{c} \textbf{Pts}\\ \textbf{10} \\ \textbf{2} \\ \textbf{112} \\ \textbf{6} \\ \textbf{2} \\ \textbf{1014} \\ \textbf{1525} \\ \textbf{62106} \\ \textbf{2664} \\ \textbf{155093} \\ \textbf{86415} \\ \textbf{116} \\ \textbf{21693} \\ \textbf{866145} \\ \textbf{116} \\ \textbf{21693} \\ \textbf{866145} \\ \textbf{116} \\ \textbf{216694} \\ \textbf{866145} \\ \textbf{116} \\ \textbf{216694} \\ \textbf{866145} \\ \textbf{116} \\ \textbf{116} \\ \textbf{216694} \\ \textbf{116} \\ \textbf{116} \\ \textbf{116} \\ \textbf{216694} \\ \textbf{116} \\ $
Se	eason	High	IS			Care	er H	lighs				
		8						8				

Points

Rebounds

Assists

28, Green Bay (1/24/09)

14, twice (M.R. 1/23/10)

twice (M.R. 1/16/10


FG Made 3Pt Made FT Made		times (	yola (1/23, M.R. 2/13, UIC (1/21,	/10)	FG M 3Pt M FT M	lade		6, 6	Freen B	ay (1/2	24/09) 24/09) 21/10)		
Opponent at Ball St.         Date 11/13           at #6/4 UNC         11/15           IU-South Bend at #2/2 MSU         11/19           at #6.4 UNC         11/19           at #6.4 UNC         11/19           at #6.4 UNC         11/19           at #2/2 MSU         11/22           at Ga. Southern         11/27           vs. Troy         11/28           vs. Ark-Fort Smith 11/29		Min 21 8 8 15 3 14	FG-FGA 0-3 1-1 1-1 0-1 0-0 0-3	<b>3FG-FGA</b> 0-3 1-1 1-1 0-1 0-0 0-2	0-0 0-2 0-0 0-0 0-0 0-0	O-D 0-1 0-0 0-1 0-1 0-0 0-2 1 Not F	REB 1 0 1 1 0 2 2	<b>PF</b> 2 2 1 3 0 1	<b>A</b> 5 0 1 0 2	<b>TO</b> 0 0 0 1 0	<b>Blk</b> 0 0 1 0	<b>Stl</b> 2 0 1 2 2	Pts 0 3 0 0 0
at #23/20 Butler 12/5 at #5/5 Purdue 12/9 Toledo 12/12 Concordia (Wis.) 12/19 at IPFW 12/22 at Akron 12/27 Milwaukee 12/31 Green Bay 1/2 at Detroit 1/8 at Wright St. 1/10 Youngstown St. 1/14 Cleveland St. 1/16 at UIC 1/21 at Loyola 1/23 at Milwaukee 1/29 at Green Bay 1/31 Wright St. 2/4 Detroit 2/6 UIC 2/8 at Cleveland St. 2/11 at Youngstown St.2/13 Loyola 2/17 at Bowling Green 2/20 #15/10 Butler 2/26	*	16 26 27 25 21 20 24 33 24 12 20 24 22 20 21 31 4 8 6 2	$\begin{array}{c} 2\text{-}2\\ 1\text{-}3\\ 1\text{-}1\\ 0\text{-}0\\ 1\text{-}4\\ 0\text{-}1\\ 0\text{-}1\\ 0\text{-}1\\ 0\text{-}1\\ 2\text{-}2\\ 0\text{-}1\\ 1\text{-}4\\ 0\text{-}4\\ 0\text{-}0\\ 0\text{-}3\\ 2\text{-}2\\ 0\text{-}1\\ 2\text{-}3\\ 1\text{-}1\\ 1\text{-}3\\ 0\text{-}1\\ 0\text{-}0\\ 0\text{-}0\\ 0\text{-}1\\ 0\text{-}0\\ 0\text{-}0\\$	2-2 0-2 1-1 0-0 1-3 0-1 0-1 0-0 0-1 1-2 0-0 0-1 1-2 0-0 0-3 2-2 0-1 1-1 1-1 1-1 1-1 0-1 0-0 0-3 2-2 0-1 1-1	$\begin{array}{c} 0\text{-0} \\ 1\text{-1} \\ 1\text{-3} \\ 0\text{-0} \\ 0\text{-0} \\ 0\text{-0} \\ 2\text{-3} \\ 0\text{-0} \\ 1\text{-1} \\ 3\text{-4} \\ 0\text{-1} \\ 3\text{-4} \\ 0\text{-1} \\ 3\text{-4} \\ 0\text{-0} \\ 0-0$	$\begin{array}{c} 0-1 \\ 0-0 \\ 0-4 \\ 0-3 \\ 1-5 \\ 0-1 \\ 0-2 \\ 0-1 \\ 0-4 \\ 0-2 \\ 0-3 \\ 0-3 \\ 1-0 \\ 0-3 \\ 0-3 \\ 0-1 \\ 0-3 \\ 0-1 \\ 0-2 \\ 0-1 \\ 1-2 \\ 0-0 \\ 0-1 \\ 0-0 \\ 0-1 \\ 0-0 \end{array}$	1 0 4 3 6 1 2 1 4 2 3 3 1 1 1 3 1 4 1 3 0 0 1 0	3 1 1 2 1 3 2 0 1 1 2 2 1 1 0 3 5 2 2 0 1 1 2 0	2 2 2 4 1 0 2 1 1 3 1 5 1 2 3 1 0 0 0 0 0 1 1 0	$1 \\ 2 \\ 0 \\ 1 \\ 2 \\ 3 \\ 0 \\ 0 \\ 1 \\ 2 \\ 2 \\ 3 \\ 1 \\ 0 \\ 2 \\ 0 \\ 1 \\ 1 \\ 2 \\ 0 \\ 1 \\ 0 \\ 0$	0 0 0 0 0 0 0 0 0 0 0 0 0 0 0 0 0 0 0	$1 \\ 1 \\ 1 \\ 4 \\ 1 \\ 1 \\ 0 \\ 0 \\ 1 \\ 0 \\ 2 \\ 0 \\ 0 \\ 0 \\ 1 \\ 1 \\ 2 \\ 1 \\ 0 \\ 1 \\ 0 \\ 0 \\ 0 \\ 1 \\ 0 \\ 0 \\ 1 \\ 0 \\ 0$	634030023533000605330000
2009-2010 Pct./Per Game	30-22	549 18.3	17-50 .340	13-38 .342	8-15 .533	5-46	51 1.7	46	41 1.4	28	1	24	55 1.8

Poir

Reb Ass FG 3Pt

	Season Highs
Points	6, twice (M.R. 1/31/10)
Rebounds	6, at IPFW (12/22/09)
Assists	5, twice (M.R. 1/16/10)
FG Made	2, four times (M.R. 2/6/10)
3Pt Made	2, twice (M.R. 1/31/10)
FT Made	3, Youngstown St. (1/14/10)

	Career Highs
ts	6, twice (M.R. 1/31/1
ounds	6, at IPFW (12/22/0
sts	5, twice (M.R. 1/16/1
Made	2, four times (M.R. 2/6/1
Made	2, twice (M.R. 1/31/1
Made	3. Youngstown St. (1/14/1



Men's Basketball Contact: Aaron Leavitt Aaron.Leavitt@valpo.edu 219.464.6953 (phone) \* 219.464.5762 (fax) 1009 Union Street \* Valparaiso, IN \* 46383 www.valpoathletics.com



### #23 MATT **KENNEY**

### Guard \* Freshman \* 6'3" Mooresville, Ind./ Mooresville

- Has appeared in all 31 games, making five starts - Leads team with 2.09 assist/turnover ratio and is third on squad with 2.2 assists/game

- Averaging 15.3 PPG on 59.4% FG/60% 3PT/70% FT over the last four games

- Had best career game 2/17 against Loyola, exploding for 27 points on 9-of-13 shooting while also pulling down six rebounds and tallying three assists

- Registered career highs of eight rebounds and five steals to go along with 15 points and five assists 2/13 at YSU

- Blocked a career-best four shots, including one inside the final minute, 2/6 in win over Detroit

- Knocked down three 3-pointers en route to 11 points 11/28 vs. Troy

- Registered seven assists without a turnover in win over Arkansas-Fort Smith 11/29



### #32 **BRANDON** WOOD

### Guard \* Jr./So. \* 6'2" Kokomo, Ind./Kokomo [Highland C.C./Southern III.]

- Transfer has started 30 of 31 games this year - Leads Horizon League and team with 17.5 points/

game

- Scored in double figures 28 times and surpassed 20 points on 11 occasions

- Has paced Valpo in the scoring column in 17 games - Led Valpo with 22 points on 8-of-13 shooting and season-best 4-of-5 from 3-point range 2/13 at YSU - Hit season-best 11 free throws 1/31 at Green Bay while scoring 26 points in win

- Set a new Crusader D-I record with 39 points 11/ 27 at Georgia Southern, going 13-of-18 from the floor and 10-of-12 from the foul line

- Posted 30 points, including six 3-pointers, 11/15 at #6/4 North Carolina

					in any ounside								
Opponent at Ball St.         Date 11/13           at #6/4 UNC         11/13           at #6/4 UNC         11/13           IU-South Bend at #2/2 MSU         11/12           at Ga. Southern         11/22           at Ga. Southern         11/27           at #2/2 MSU         11/28           at #2/2 MSU         11/29           at #23/20 Butler         12/5           at #5/5 Purdue         12/9           Toledo         12/12           Concordia (Wis.)         12/19           at IPFW         12/22           at Akron         12/22           at Detroit         1/8           at Wright St.         1/14           Cleveland St.         1/16           at UIC         1/21           at Milwaukee         1/29           at Green Bay         1/21           at Milwaukee         1/29           at Green Bay         1/21           at UIC         1/21           at Green Bay         1/31           Wright St.         2/14           Detroit         2/6           UIC         2/8           at Cleveland St.         2/11           at Youngstown St.2/13	* * * *	Min 20 24 21 9 14 23 25 19 17 19 15 20 14 26 26 30 29 29	FG-FGA 0-1 3-6 0-5 1-2 3-5 1-2 3-5 1-2 3-5 1-2 3-5 0-0 1-2 1-2 4-5 0-4 2-6 0-2 0-2 2-4 3-6 1-2 0-2 0-2 2-4 3-6 1-2 3-5 1-2 1-2 3-5 1-2 1-2 3-5 1-2 1-2 3-5 1-2 1-2 3-5 1-2 1-2 1-2 3-5 1-2 1-2 1-2 1-2 1-2 1-2 1-2 1-2 1-2 1-2	<b>3FG-FGA</b> 0-1 0-1 0-2 0-1 0-1 3-5 0-2 1-1 0-1 0-1 0-1 0-1 0-3 1-3 1-3 1-3 1-3 1-3 1-3 1-3 1-3 1-3 1	^		<b>REB</b> 2 3 2 2 1 0 3 1 3 3 1 2 1 2 0 2 3 0 1 0 0 4 2 1 2 6 3 8 6 1 4	<b>PF</b> 4 0 2 1 0 1 2 4 1 2 3 4 0 3 2 2 2 1 0 0 1 3 3 1 2 1 1 4 3 4 2	<b>A</b> 2 3 1 2 2 2 7 0 2 2 4 1 1 2 2 4 3 0 2 1 1 3 4 1 2 4 0 5 3 0 3	<b>TO</b> 1 0 0 1 1 2 0 1 0 0 2 0 0 6 0 0 0 2 1 0 2 2 3 0 1 3 2 2	<b>Bik</b> 0 0 0 0 0 0 0 0 0 0 0 0 0 0 0 0 0 0 0	<b>Sti</b> 1 2 1 0 1 0 2 0 0 1 2 1 1 2 0 2 0 0 0 0	$\begin{array}{c} \textbf{Pts} \\ 2 \\ 8 \\ 0 \\ 2 \\ 11 \\ 2 \\ 3 \\ 9 \\ 5 \\ 0 \\ 2 \\ 7 \\ 10 \\ 0 \\ 5 \\ 3 \\ 0 \\ 0 \\ 5 \\ 9 \\ 11 \\ 0 \\ 2 \\ 3 \\ 6 \\ 15 \\ 27 \\ 11 \\ 8 \end{array}$
2009-2010	31-5	615	55-122	22-62	34-52	13-56	69	59	69	33	15	29	166
Pct./Per Game		19.8	.451	.355	.654		2.2		2.2				5.4


Season Highs		
Points	27, Loyola (2/17/10)	
Rebounds	8, at Youngstown St. (2/13/10)	
Assists	7, vs. ArkFort Smith (11/29/09)	
FG Made	9, Loyola (2/17/10)	
3Pt Made	3, twice (M.R. 2/17/10)	
FT Made	6, Loyola (2/17/10)	

Career Highs				
Points	27, Loyola (2/17/10)			
Rebounds	8, at Youngstown St. (2/13/10)			
Assists	7, vs. ArkFort Smith (11/29/09)			
FG Made	9, Loyola (2/17/10)			
3Pt Made	3, twice (M.R. 2/17/10)			
FT Made	6, Loyola (2/17/10)			

Opponent at Ball St.         Date 11/13 at #6/4 UNC           at #6/4 UNC         11/14 11/15 at #2/2 MSU           at #2/2 MSU         11/22 at Ga. Southern           at #2/2 MSU         11/22 at Ga. Southern           at #2/2 MSU         11/22 at Ga. Southern           ys. ArkFort Smith         11/22 at #23/20 Butler           at #5/5 Purdue         12/9 at #2/2 at Akron           at IPFW         12/22 at Akron           at IPFW         12/22 at Akron           at UPFW         12/22 at Akron           at UPFW         12/23 dreen Bay           at Detroit         1/8 at Wright St.           at UIC         1/10 Youngstown St.           at UIC         1/21 at Loyola           at Cleveland St.         2/14 betroit           at Cleveland St.         2/14 at Youngstown St.           at Green Bay         1/22 at Green Bay           at Green Bay         1/21 at Youngstown St.           at Green Bay         1/31 Wright St.           UIC         2/8 at Cleveland St.         2/17 at Bowling Green           at Souther         2/20 at 17	* * * * * * * * * * * * * *	Min 30 34 23 31 36 29 34 27 32 28 27 31 33 37 36 27 34 35 34 35 34 35 34 34 35 34 32 27 32 23 33 32 31 32 32 33 32 32 33 32 32 33 32 32 33 33	FG-FGA 9-23 12-19 4-10 7-18 13-18 6-14 5-8 2-6 6-14 5-10 8-13 9-16 5-10 8-13 9-16 5-17 5-17 6-15 6-14 2-8 6-12 5-17 5-11 6-13 3-10 6-11 6-9 8-13 3-10 5-14 2-9	<b>3FG-FGA</b> 3-6 6-10 0-3 1-6 3-7 4-9 0-2 1-3 1-3 1-3 1-3 4-7 2-3 4-7 2-3 1-3 1-3 4-7 2-4 1-5 0-2 1-4 1-5 0-4 0-4 0-4 0-4	<b>FT-FTA</b> 4-4 0-1 4-6 9-10 10-12 3-4 2-2 6-6 2-4 4-5 1-2 6-6 4-4 4-5 1-2 6-6 4-4 0-1 2-2 6-6 3-4 5-6 4-4 11-13 3-5 4-4 11-13 3-5 4-4 0-1 2-7 1-1-12 3-3 0-0 0-0 0-0 0-0 0-0 0-0 0-0 0-0 0-0	<b>O-D</b> 4-1 0-12 0-2 1-8 2-6 0-1 2-5 1-5 2-4 10-5 0-8 2 1-4 0-2 3-3 6 0-4 2-7 2 1-2 0-3 2-6 0-4 2-7 2 1-2 0-3 2 0-2 1-2 0-2 1-2 0-1 2-1 -5 1-5 0-1 2-5 1-5 2-4 1-5 0-2 1-5 2-5 1-5 2-4 1-5 0-1 2-5 1-5 2-4 1-5 0-1 2-5 1-5 1-5 2-4 1-5 0-1 2-5 1-5 1-5 2-4 1-5 0-1 2-5 1-5 1-5 1-5 1-5 1-5 1-5 1-5 1-5 1-5 1	<b>REB</b> 5 1 3 2 9 4 7 1 9 5 6 6 5 5 8 2 5 6 4 2 6 8 4 9 3 3 3 2 3 3 4	<b>PF</b> 3411022522032035131112333142242	<b>A</b> 2 0 0 0 3 0 3 2 1 6 6 1 0 2 1 3 5 6 2 0 4 6 2 3 2 2 1 3 3 2 0	<b>TO</b> 3 2 2 3 4 1 1 3 4 3 4 3 3 3 4 6 1 4 0 2 1 3 2 2 3 4 2 0 3 2 1	Bik 0 1 0 0 0 0 0 0 0 0 0 0 0 0 0 0 0 0 0	<b>Stl</b> 1 2 0 2 3 0 2 0 0 1 0 1 1 2 2 2 0 0 0 1 0 1 2 2 3 0 2 0 1 1 1 1 2 2 3 0 2 0 1 1 1 1 2 2 3 0 2 0 1 1 1 1 1 1 1 1 1 1 1 1 1 1 1 1 1	$\begin{array}{c} \textbf{Pts} \\ 25 \\ 30 \\ 124 \\ 39 \\ 19 \\ 12 \\ 7 \\ 213 \\ 213 \\ 22 \\ 183 \\ 6 \\ 207 \\ 16 \\ 142 \\ 26 \\ 188 \\ 184 \\ 210 \\ 10 \\ 4 \end{array}$
2009-2010 Pct./Per Game	31-30	982 31.7	189-409 .462	53-141 .376	111-137 .810	31-112	2 143 4.6	68	71 2.3	79	4	33	542 17.5
		South	<b>IS</b> ern (11/27, ; (M.R. 2/4,		Poin Rebo	Care ts 39, ounds	at Geo	orgia S	outher	n (11/	) 27/09) /4/10)		

Coulour Light
<b>Points</b> 39, at Georgia Southern (11/27/09)
<b>Rebounds</b> 9, three times (M.R. 2/4/10)
Assists 6, four times (M.R. 1/29/10)
FG Made 13, at Georgia Southern (11/27/09)
<b>3Pt Made</b> 6, at North Carolina (11/15/09)
<b>FT Made</b> 11, at Green Bay (1/31/10)

Career Highs (at Valpo)				
Points 3	9, at Georgia Southern (11/27/09)			
Rebounds	9, three times (M.R. 2/4/10)			
Assists	6, four times (M.R. 1/29/10)			
FG Made	13, at Georgia Southern (11/27/09)			
3Pt Made	6, at North Carolina (11/15/09)			
FT Made	11. at Green Bay (1/31/10)			



Men's Basketball Contact: Aaron Leavitt Aaron.Leavitt@valpo.edu 219.464.6953 (phone) \* 219.464.5762 (jax) 1009 Union Street \* Valparaiso, IN \* 46383 nnw.valpoathletics.com

6

## #45 RYAN BROEKHOFF

### Guard \* Freshman \* 6'6" Frankston, Victoria, Australia/ Australian Institute of Sport

- Has played in all 31 games this season, starting six times

Has scored in double figures seven times this year
Went for ten points and five rebounds in just 14 minutes 2/17 in win over Loyola

Posted 18 points and nine rebounds 2/8 vs. UIC

Pulled down double-figure boards for the second straight game 2/6 vs. Detroit, tallying 11 rebounds
Led all players and shattered career high with 13

- rebounds 2/4 against Wright St.
- Connected on career-best six 3-pointers 1/23 at Loyola, pacing Crusaders with 20 points

- Put together solid all-around game 1/16 in win over CSU, going for 13 points, eight rebounds, three assists and three blocked shots

- Connected on four trifectas en route to 17 points and eight rebounds against Concordia 12/19



### #33 CHRIS HALVORSEN

### Forward \* Freshman \* 6'8" St. Paul, Minn./ Henry Sibley

- Has appeared in eight games this year for the Crusaders

- Connected on both shot attempts for four points against Toledo 12/12

- Has registered a pair of rebounds on three occasions, most recently in win over Concordia  $12/19\,$ 

- Handed out two assists twice this year

Season Highs			
Points	20, at Loyola (1/23/10)		
Rebounds	13, Wright St. (2/4/10)		
Assists	4, at IPFW (12/22/09)		
FG Made	7, UIC (2/8/10)		
3Pt Made	6, at Loyola (1/23/10)		
FT Made	5, at IPFW (12/22/09)		





### Forward \* Sophomore \* 6'7" Bar, Montenegro/Oakmont (Calif.) H.S. [Yuba College]

- Has seen action in 17 games during first year in Crusader uniform, most recently 2/26 against #15/10 Butler


- Posted two points, two rebounds and two assists 2/20 at Bowling Green

- Scored season-high five points and matched season-best three rebounds 2/ 11 at Cleveland State

- Tallied four points and three rebounds 11/28 vs. Troy in a career-high 13 minutes
- Registered a pair of assists in win over IU-South Bend 11/19

	Season Highs	Career Highs		
Points	4, Toledo (12/12/09)	Points	4, Toledo (12/12/09)	
Rebounds	2, three times (M.R. 12/19/09)	Rebounds	2, three times (M.R. 12/19/09)	
Assists	2, twice (M.R. 12/19/09)	Assists	2, twice (M.R. 12/19/09)	
FG Made	2, Toledo (12/12/09)	FG Made	2, Toledo (12/12/09)	
3Pt Made	None	3Pt Made	None	
FT Made	1, three times (M.R. 12/27/09)	FT Made	1, three times (M.R. 12/27/09)	

	Season Highs	Care	er Highs (at Valpo)
Points	5, at Cleveland St. (2/11/10)	Points	5, at Cleveland St. (2/11/10)
Rebounds	3, twice (M.R. 2/11/10)	Rebounds	3, twice (M.R. 2/11/10)
Assists	2, twice (M.R. 2/20/10)	Assists	2, twice (M.R. 2/20/10)
FG Made	2, twice (M.R. 2/11/10)	FG Made	2, twice (M.R. 2/11/10)
3Pt Made	None	3Pt Made	None
FT Made	2, at Bowling Green (2/20/10)	FT Made	2, at Bowling Green (2/20/10)



Men's Basketball Contact: Aaron Leavitt Aaron.Leavitt@valpo.edu 219.464.6953 (phone) \* 219.464.5762 (fax) 1009 Union Street \* Valparaiso, IN \* 46383 www.valpoathletics.com



### #3 HRVOJE VUCIC

### Center \* Freshman \* 7'1" Split, Croatia/ Faust Vrancic

- Has not played in a game this season in anticipation of using year as a redshirt season.

- Played basketball in Croatia for Cibona Zagreb, playing for squad in Nike International Junior Tournament each of the last two years

- Averaged 7.8 points and 4.0 rebounds per game in the 2008 tournament, including a 21-point, eightrebound effort in win over Eldo Caserta



### Guard \* Sophomore \* 5'11" Frankenmuth, Mich./ Frankenmuth

- Walk-on has made eight appearances this year for Valpo

- Scored first career field goal at #2/2 Michigan State 11/22

- Handed out first career assist in win over Toledo 12/12

- Came up with an offensive rebound and a steal 12/19 against Concordia

	Season Highs
Points	2, at Michigan St. (11/22/09)
Rebounds	1, Concordia (12/19/09)
Assists	1, Toledo (12/12/09)
FG Made	1, at Michigan St. (11/22/09)
3Pt Made	None
FT Made	None
	Career Highs
Points	2, twice (M.R. 11/22/09)
Rebounds	1, six times (M.R. 12/19/09)
	1 1 1 1 1 1 1 1 1 1 1 1 1 1 1 1 1 1 1 1

1, at Michigan St. (11/22/09

2, Detroit (1/8/09

FG Made

3Pt Made FT Made



## #15 ERIK BUGGS

### Guard \* Sophomore \* 5'10" Memphis, Tenn./ Mitchell

- Appeared in six of season's first seven games, making one start, before announcing intention to sit out remainder of season in anticipation of applying for Medical Hardship Waiver due to injury - Started win over Arkansas-Fort Smith 11/29, registering three points, three rebounds and three assists

- Handed out season-best four assists vs. Troy 11/28

- Scored season-high five points against IU-South Bend 11/19

	Season Highs
Points	5, IUSB (11/19/09)
Rebounds	3, vs. ArkFort Smith (11/29/09)
Assists	4, vs. Troy (11/28/09)
FG Made	1, three times (M.R. 11/29/09)
3Pt Made	1, vs. ArkFort Smith (11/29/09)
FT Made	3, IUSB (11/19/09)
	Career Highs

	Carcer ringins
Points	16, vs. San Diego (11/21/08)
Rebounds	7, Milwaukee (1/22/09)
Assists	8, at UCF (12/22/08)
FG Made	6, three times (M.R. 1/22/09)
3Pt Made	3, vs. San Diego (11/21/08)
FT Made	4, UCF (11/18/08)

# 2009-2010 Valparaiso Men's Basketball Valparaiso Combined Team Statistics (as of Mar 01, 2010) All games

RECORD:	OVERALL	HOME	AWAY	NEUTRAL
ALL GAMES	15-16	9-3	5-12	1-1
CONFERENCE	10-8	6-3	4-5	0-0
NON-CONFERENCE	5-8	3-0	1-7	1-1

					Total		3-Poir	nt	F-Thro	w		Rebou	nds									
##	Player	gp-gs	min	avg	fg-fga	fg%	3fg-fga	3fg%	ft-fta	ft%	off	def	tot	avg	pf	dq	а	to	blk	stl	pts	avg
32	WOOD, Brandon	31-30	982	31.7	189-409	.462	53-141	.376	111-137	.810	31	112	143	4.6	68	2	71	79	4	33	542	17.5
04	JOHNSON, Cory	31-31	917	29.6	171-308	.555	17-34	.500	116-170	.682	67	113	180	5.8	86	4	47	75	17	32	475	15.3
10	McPHERSON, Brando	31-25	862	27.8	121-261	.464	53-127	.417	69-84	.821	13	53	66	2.1	82	3	96	59	3	23	364	11.7
14	LITTLE, Howard	31-13	728	23.5	82-163	.503	11-49	.224	39-67	.582	51	74	125	4.0	78	4	49	32	5	40	214	6.9
45	BROEKHOFF, Ryan	31-6	480	15.5	65-156	.417	38-103	.369	30-39	.769	40	80	120	3.9	42	0	28	24	13	15	198	6.4
23	KENNEY, Matt	31-5	615	19.8	55-122	.451	22-62	.355	34-52	.654	13	56	69	2.2	59	0	69	33	15	29	166	5.4
01	ROGERS, Michael	31-21	603	19.5	60-141	.426	27-74	.365	15-24	.625	24	56	80	2.6	53	0	27	42	4	17	162	5.2
20	KURTH, Tommy	30-22	549	18.3	17-50	.340	13-38	.342	8-15	.533	5	46	51	1.7	46	1	41	28	1	24	55	1.8
15	BUGGS, Erik	6-1	80	13.3	3-5	.600	1-3	.333	3-4	.750	0	7	7	1.2	15	2	13	10	0	4	10	1.7
05	WITT, Cameron	29-1	236	8.1	19-53	.358	0-1	.000	7-12	.583	15	25	40	1.4	62	3	11	30	6	1	45	1.6
42	MILOSEVIC, Milos	17-0	94	5.5	8-17	.471	0-1	.000	4-6	.667	5	12	17	1.0	21	0	5	9	1	1	20	1.2
33	HALVORSEN, Chris	9-0	40	4.4	3-4	.750	0-0	.000	3-7	.429	1	5	6	0.7	4	0	5	4	0	1	9	1.0
11	SHELTON, Nick	8-0	14	1.8	1-2	.500	0-0	.000	0-1	.000	1	0	1	0.1	0	0	1	3	0	1	2	0.3
	Team										49	52	101		1			5				
	Total	31	6200		794-1691	.470	235-633	.371	439-618	.710	315	691	1006	32.5	617	19	463	433	69	221	2262	73.0
	Opponents	31	6200		763-1688	.452	218-576	.378	543-773	.702	359	672	1031	33.3	557	-	429	416	102	227	2289	73.8

TEAM STATISTICS	VALPO	OPP		Date	Opponent		Score	Att.
SCORING	2262	2289		11/13/09	at Ball State	L	78-88	4175
Points per game	73.0	73.8		11/15/09	at #6/4 North Carolina	L	77-88	17020
Scoring margin	-0.9	-		11/19/09	IU-SOUTH BEND	W	78-56	2468
FIELD GOALS-ATT	794-1691	763-1688	!	11/22/09	at #2/2 Michigan State	L	60-90	14759
Field goal pct	.470	.452	!	11/27/09	at Georgia Southern	W	97-89	1587
3 POINT FG-ATT	235-633	218-576	!	11/28/09	vs Troy	L	64-80	598
3-point FG pct	.371	.378	!	11/29/09	vs Arkansas-Fort Smith	W	86-74	564
3-pt FG made per game	7.6	7.0	*	12/05/09	at #23/20 Butler	L	67-84	6125
FREE THROWS-ATT	439-618	543-773		12/09/09	at #5/5 Purdue	L	62-86	14034
Free throw pct	.710	.702		12/12/09	TOLEDO	W	81-49	3278
F-Throws made per game	14.2	17.5		12/19/09	CONCORDIA (WIS.)	W	83-57	2423
REBOUNDS	1006	1031		12/22/09	at IPFW	L	72-75	1891
Rebounds per game	32.5	33.3		12/27/09	at Akron	L	57-77	2825
Rebounding margin	-0.8	-	*	12/31/09	MILWAUKEE	W	55-54	2388
ASSISTS	463	429	*	01/02/10	GREEN BAY	L	58-64	2762
Assists per game	14.9	13.8	*	01/08/10	at Detroit	L	67-77	2277
TURNOVERS	433	416	*	01/10/10	at Wright State	L	57-59	4526
Turnovers per game	14.0	13.4	*	01/14/10	YOUNGSTOWN STATE	W	70-66	2489
Turnover margin	-0.5	-	*	01/16/10	CLEVELAND STATE	W	78-71	2377
Assist/turnover ratio	1.1	1.0	*	01/21/10	at UIC	W	64-58	3475
STEALS	221	227	*	01/23/10	at Loyola	W	86-67	3725
Steals per game	7.1	7.3	*	01/29/10	at Milwaukee	L	82-85	3127
BLOCKS	69	102	*	01/31/10	at Green Bay	W	84-79	4081
Blocks per game	2.2	3.3	*	02/04/10	WRIGHT STATE	L	71-75	2535
ATTENDANCE	34351	89915	*	02/06/10	DETROIT	W	74-70	3654
Home games-Avg/Game	12-2863	17-5221	*	02/08/10	UIC	W	83-82	2442
Neutral site-Avg/Game	-	2-581	*	2/11/10	at Cleveland State	L	71-80	1492
			*	2/13/10	at Youngstown State	W	77-75	1762
	t 2nd Totals		*	02/17/10	LOYOLĂ	W	84-73	2269
Valparaiso 1036				02/20/10	at Bowling Green	L	70-87	1872
Opponents 1036	1253 2289		*	02/26/10	#15/10 BŬTLER	L	69-74	5266

! = Legends Classic (Host sites/Statesboro, Ga.) \* = Conference game

#### 2009-2010 Valparaiso Men's Basketball Valparaiso Combined Team Statistics (as of Mar 01, 2010) **Conference games**

RECORD:				0\	'ERAL	.L	н	OME		А	WAY			NEU	TRA	L	_					
	ALL GA	AMES				10-8			6-3			4-5			0	-0		-				
	CONFE	RENC	E			10-8			6-3			4-5				-0						
	NON-C	ONFER	RENC	E		0-0			0-0			0-0			0	-0						
					Total		3-Poir	nt	F-Thro	w		Rebou	inds									
##	Player	gp-gs	min	avg	fg-fga		3fg-fga	 3fg%	ft-fta	ft%	off	def	tot	avg	pf	dq	а	to	blk	stl	pts	avg
04	JOHNSON, Cory	18-18	549		94-170	.553	17-30	.567	70-96	.729	31	67	98	5.4	56	3	31	45		11	275	15.3
32	WOOD, Brandon	18-18			93-215	.433		.348	65-75	.867	14	64	78	4.3	42	2	47	44		19	275	15.3
10	McPHERSON, Brando				70-148	.473	27-66	.409	39-49	.796	10	31	41	2.3	42	1	58	36		15	206	11.4
14	LITTLE, Howard	18-4		22.9	54-95	.568	5-27	.185	28-48	.583	30	38	68	3.8	44	2	26	15	1	21	141	7.8
45	BROEKHOFF, Ryan	18-1		16.8	37-97	.381	21-66	.318	21-27	.778	30	61	91	5.1	30	0	14	13		10	116	6.4
	KENNEY, Matt	18-1		20.3	37-80	.463	16-41	.390	17-30	.567	6		45	2.5	35	0	40	25	13		107	5.9
23							-				-	39	-	-		-	-	-			-	
01	ROGERS, Michael	18-17		21.9	38-90	.422	18-47	.383	6-12	.500	14	34	48	2.7	37	0	16	26	3	7	100	5.6
20	KURTH, Tommy	18-16		18.9	12-31	.387	9-22	.409	6-9	.667	4	27	31	1.7	27	1	23	18		11	39	2.2
05	WITT, Cameron	16-0	119	7.4	12-27	.444	0-0	.000	7-12	.583	13	13	26	1.6	25	1	2	17	4	0	31	1.9
42	MILOSEVIC, Milos	7-0	25	3.6	3-5	.600	0-0	.000	1-2	.500	2	4	6	0.9	7	0	0	3	0	0	7	1.0
11	SHELTON, Nick	1-0	1	1.0	0-1	.000	0-0	.000	0-0	.000	0	0	0	0.0	0	0	0	0	0	0	0	0.0
33	HALVORSEN, Chris	1-0	2	2.0	0-0	.000	0-0	.000	0-0	.000	0	0	0	0.0	0	0	0	0	0	1	0	0.0
	Team										29	32	61					1				
	Total	18	3600		450-959	.469	137-368	.372	260-360	.722	183	410	593	32.9	345	10	257	243	42	111	1297	72.1
	Opponents	18	3600		421-973	.433	137-369	.371	314-438	.717	213	377	590	32.8	324	-	238	221	55	133	1293	71.8
						-				•									•			•
	CAM STATISTICS		VAL	. <b>PO</b> 297	OF 129				Date		ppone								Scor	-		Att.
	oints per game			297 72.1	71				12/05/09		#23/2		er				L		67-8			125
	coring margin			-0.2	/ 1	.0			12/31/09								w		55-5			388
	ELD GOALS-ATT		450-	-	421-97	-			01/02/10 01/08/10	-	REEN Detro						L		58-6 67-7			762 277
	ield goal pct			469	.43	-			01/10/10		Wrigh		~				L		57-5	-		526
	POINT FG-ATT		137-		137-36				01/14/10		DUNG			ΓΔTF			W		70-6			489
3	-point FG pct			372	.37	71			01/16/10		LEVEL						w		78-7	-		377
3	pt FG made per game			7.6		.6			01/21/10		UIC		•	-			w		64-5			475
	EE THROWS-ATT		260-	360	314-43	38		*	01/23/10	at	Loyol	а					W		86-6			725
F	ree throw pct			722	.7			*	01/29/10	at	Milwa	ukee					L		82-8	5	3	127
	-Throws made per game			4.4	17			*	01/31/10	at	Greer	n Bay					W		84-7	9		081
	BOUNDS			593	59				02/04/10		RIGH		ΤE				L		71-7	-		535
	ebounds per game			32.9	32	.8			02/06/10		ETRO	IT					W		74-7	-	-	654
	ebounding margin SISTS			-0.2 257	23	-			02/08/10	UI	-						W		83-8			442
				257 4.3	13				2/11/10		Cleve						L		71-8			492
	ssists per game IRNOVERS			4.3 243	22				2/13/10		Youn	•	n Stat	e			W		77-7			762
-	urnovers per game			3.5	12				02/17/10 02/26/10		DYOL/ 5/10 I		=D				W		84-7 69-7			269 266
	urnover margin			-1.2	12			-	02/20/10	#1	5/101	DUIL	_n				L		09-/	4	5	200
	ssist/turnover ratio			11	1	1		1_	Logondo	Clossic		t oitoo	/Ctoto	ohoro	(a)							

! = Legends Classic (Host sites/Statesboro, Ga.)

\* = Conference game

DLOONO			74
Blocks per game			2.3
ATTENDANCE			26182
Home games-Avg/Ga	ame		9-2909
	0		-
Neutral site-Avg/Garr	le		
Neutral site-Avg/Gam	IE		
Neutral site-Avg/Gam	1st	2nd	Totals
· ·		<b>2nd</b> 697	<b>Totals</b> 1297
Score by Periods	1st		

1.1

111

6.2

42

1.1

133

7.4

55

3.1

30590

9-3399 0-0

Assist/turnover ratio

Steals per game

STEALS

BLOCKS

#### Official Basketball Box Score -- Game Totals -- Final Statistics #15/10 Butler vs Valparaiso 02/26/10 8 p.m. at Valparaiso, Ind. (ARC)

### #15/10 Butler 74 • 26-4, 18-0

			Total 3-Ptr Rebounds												
##	Player		FG-FGA	FG-FGA	FT-FTA	Off	Def	Tot	PF	TP	Α	то	Blk	Stl	Min
21	VEASLEY, Willie	f	7-12	4-6	2-4	2	4	6	2	20	0	4	1	0	36
54	HOWARD, Matt	f	4-10	0-0	9-10	2	5	7	4	17	0	1	0	0	27
01	MACK, Shelvin	g	6-11	3-5	1-2	1	4	5	3	16	2	2	0	3	33
03	HAHN, Zach	g	2-5	2-5	0-0	0	2	2	1	6	2	1	0	1	33
05	NORED, Ronald	g	0-4	0-1	6-9	0	5	5	4	6	5	5	0	3	31
02	VANZANT, Shawn		1-6	0-2	1-4	2	7	9	2	3	5	1	2	1	23
24	JUKES, Avery		2-3	0-0	0-0	1	0	1	2	4	0	0	0	0	8
32	BUTCHER, Garrett		0-0	0-0	0-0	1	0	1	1	0	0	0	0	0	2
33	STIGALL, Chase		0-0	0-0	0-0	0	0	0	0	0	0	0	0	0	2
44	SMITH, Andrew		1-1	0-0	0-0	1	0	1	1	2	0	1	0	0	5
	Team					1	0	1							
	Totals		23-52	9-19	19-29	11	27	38	20	74	14	15	3	8	200
3	FG % 1st Half:12-3040.0%FG % 1st Half:3-1127.3%FT % 1st Half:3-560.0%	2r	nd half: 6	-22 50.0 6-8 75.0 6-24 66.7	0% Gar	me:	23-52 9-19 19-29	4	4.2% 7.4% 5.5%						Deadball Lebounds 5

#### Valparaiso 69 • 15-16, 10-8

			Total	3-Ptr		Rel	ooun	ds							
##	Player		FG-FGA	FG-FGA	FT-FTA	Off	Def	Tot	PF	TP	Α	то	Blk	Stl	Min
01	ROGERS, Michael	f	0-4	0-4	0-0	1	4	5	4	0	3	0	0	2	21
04	JOHNSON, Cory	f	9-17	1-3	9-10	4	6	10	4	28	1	3	0	0	35
10	McPHERSON, Brandon	g	4-7	0-3	6-10	0	2	2	4	14	1	4	0	3	33
14	LITTLE, Howard	g	3-5	0-2	0-0	1	1	2	4	6	1	3	0	1	24
32	WOOD, Brandon	g	2-9	0-4	0-0	1	3	4	2	4	0	1	0	1	32
05	WITT, Cameron		0-1	0-0	0-0	0	0	0	1	0	0	1	0	0	2
20	KURTH, Tommy		0-0	0-0	0-0	0	0	0	0	0	0	0	0	0	2
23	KENNEY, Matt		3-7	2-3	0-0	1	3	4	2	8	3	2	2	1	29
42	MILOSEVIC, Milos		0-0	0-0	0-0	0	0	0	0	0	0	0	0	0	2
45	BROEKHOFF, Ryan		2-9	1-6	4-4	2	2	4	2	9	1	0	0	1	20
	Team					3	2	5							
	Totals		23-59	4-25	19-24	13	23	36	23	69	10	14	2	9	200
3	FG % 1st Half: 11-27 40.7% FG % 1st Half: 0-10 0.0% FT % 1st Half: 9-10 90.0%	2r	nd half: 4	2-32 37.9 -15 26.7 )-14 71.4	7% Gar	me:	23-59 4-25 19-24	1	9.0% 6.0% 9.2%						Deadball ebounds 1

Officials: Rick Hartzell, Tom O'Neill, Bo Boroski

Technical fouls: #15/10 Butler-None. Valparaiso-None. Attendance: 5266

Score by periods	1st	2nd	Total
#15/10 Butler	30	44	74
Valparaiso	31	38	69

Last FG - BUTLER 2nd-00:56, VALPO 2nd-00:00. Largest lead - BUTLER by 13 2nd-04:49, VALPO by 8 1st-10:15.

	In	Off	2nd	Fast	
Points	Paint	T/O	Chance	Break	Bench
BUTLER	26	11	10	6	9
VALPO	34	13	14	8	17

Score tied - 3 times. Lead changed - 7 times.

#### 2009-2010 Valparaiso Men's Basketball Valparaiso Points-Rebounds-Assists (as of Mar 01, 2010) All games

				01	04	05	10	11	14	15
Opponent	Date	Score		ROGERS,MIC	JOHNSON,CO	WITT,CAMER	MCPHERSON,	SHELTON,NI	LITTLE,HOW	BUGGS,ERIK
at Ball State	11/13/09	78-88	L	6-2-1	21-9-0	0-1-1	11-3-6	DNP	10-3-0	0-0-1
at #6/4 North Carolina	11/15/09	77-88	L	0-1-2	7-5-4	0-1-4	20-2-0	DNP	2-4-0	0-0-0
IU-SOUTH BEND	11/19/09	78-56	w	4-6-0	16-12-1	0-0-0	25-1-2	0-0-0	11-4-2	5-2-3
at #2/2 Michigan State at Georgia Southern	11/22/09 11/27/09	60-90 97-89	L W	4-4-1 7-1-0	16-2-1 14-5-2	0-0-0 2-1-1	9-2-3 10-3-6	2-0-0 DNP	2-6-3 6-4-4	DNP 0-0-2
vs Troy	11/28/09	64-80	L	0-0-0	11-8-0	6-3-2	6-1-3	0-0-0	2-2-0	2-2-4
vs Arkansas-Fort Smith	11/29/09	86-74	w	9-1-1	26-9-2	2-0-0	18-2-4	DNP	10-5-3	3-3-3
at #23/20 Butler	12/05/09	67-84	L	12-2-2	17-5-2	DNP	6-2-3	DNP	14-2-3	DNP
at #5/5 Purdue	12/09/09	62-86	L	7-2-1	11-4-2	0-2-0	4-0-1	0-0-0	1-3-0	DNP
TOLEDO	12/12/09	81-49	W	9-3-1	15-9-1	2-2-1	15-1-3	0-0-1	5-3-0	DNP
CONCORDIA (WIS.) at IPFW	12/19/09 12/22/09	83-57 72-75	w	11-5-3 2-1-0	20-5-1 22-8-0	2-2-0 0-1-0	8-5-1 8-1-2	0-1-0 DNP	2-6-5 5-7-0	DNP DNP
at Akron	12/22/09	57-77	L	1-1-1	11-2-0	0-1-0	8-2-0	0-0-0	6-4-2	DNP
MILWAUKEE	12/31/09	55-54	W	8-2-1	5-5-0	2-5-0	3-0-3	DNP	2-4-0	DNP
GREEN BAY	01/02/10	58-64	L	3-1-1	14-3-0	4-4-0	7-1-4	DNP	10-5-1	DNP
at Detroit	01/08/10	67-77	L	5-3-1	31-5-2	DNP	2-0-1	DNP	6-7-2	DNP
at Wright State	01/10/10	57-59	L	12-1-0	17-9-1	0-1-0	7-1-1	DNP	2-3-1	DNP
YOUNGSTOWN STATE	01/14/10	70-66	W	4-6-0	10-6-2	2-1-0	22-3-2	DNP	6-1-0	DNP
CLEVELAND STATE at UIC	01/16/10 01/21/10	78-71 64-58	W	1-3-1 11-4-0	15-7-0 9-12-4	2-2-0 0-0-0	21-0-2 10-5-2	DNP DNP	6-3-5 14-4-2	DNP DNP
at Loyola	01/23/10	86-67	W W	5-2-0	12-4-5	5-6-0	10-5-2	0-0-0	15-14-2	DNP
at Milwaukee	01/29/10	82-85	L	5-4-0	21-7-1	5-1-0	17-3-4	DNP	5-3-0	DNP
at Green Bay	01/31/10	84-79	w	0-1-1	20-2-3	0-0-0	11-2-6	DNP	0-1-0	DNP
WRIGHT STATE	02/04/10	71-75	L	0-2-0	16-2-0	4-1-0	17-2-3	DNP	9-5-3	DNP
DETROIT	02/06/10	74-70	W	13-2-1	12-6-5	6-3-0	12-2-2	DNP	3-0-0	DNP
UIC	02/08/10	83-82	W	6-1-0	11-4-1	1-2-2	15-5-5	DNP	8-0-1	DNP
at Cleveland State	2/11/10	71-80	L	12-2-3	7-6-1	0-0-0	17-3-1	DNP	6-3-0	DNP
at Youngstown State	2/13/10 02/17/10	77-75 84-73	W	0-2-0 3-5-2	19-1-2 11-4-1	0-0-0 0-0-0	7-4-8 8-2-6	DNP DNP	14-4-2 15-7-2	DNP DNP
at Bowling Green	02/20/10	70-87	L	2-5-0	10-4-2	0-0-0	16-2-7	DNP	11-6-4	DNP
#15/10 BUTLER	02/26/10	69-74	L	0-5-3	28-10-1	0-0-0	14-2-1	DNP	6-2-1	DNP
				00	00	00	00	40	45	
Opponent	Dete	Secre		20 CUBTH TOMM	23 KENNEY MAT	32	33	42 MIL OSEVIC	45 BROEKHOEE	
Opponent at Ball State	Date	Score		KURTH,TOMM	KENNEY,MAT	WOOD,BRAND	HALVORSEN,	MILOSEVIC,	BROEKHOFF,	
at Ball State	11/13/09	78-88	L	KURTH,TOMM 0-1-5	KENNEY,MAT 2-2-2	WOOD,BRAND 25-5-2	HALVORSEN, 0-0-0	MILOSEVIC, DNP	BROEKHOFF, 3-0-0	
at Ball State at #6/4 North Carolina	11/13/09 11/15/09	78-88 77-88	L	KURTH,TOMM 0-1-5 3-0-0	KENNEY,MAT 2-2-2 8-3-3	WOOD,BRAND 25-5-2 30-1-0	HALVORSEN, 0-0-0 DNP	MILOSEVIC, DNP 0-0-0	BROEKHOFF, 3-0-0 7-1-1	
at Ball State at #6/4 North Carolina IU-SOUTH BEND	11/13/09 11/15/09 11/19/09 11/22/09	78-88	L	KURTH,TOMM 0-1-5	KENNEY,MAT 2-2-2	WOOD,BRAND 25-5-2	HALVORSEN, 0-0-0	MILOSEVIC, DNP	BROEKHOFF, 3-0-0 7-1-1 0-2-2 3-1-1	
at Ball State at #6/4 North Carolina IU-SOUTH BEND at #2/2 Michigan State at Georgia Southern	11/13/09 11/15/09 11/19/09 11/22/09 11/27/09	78-88 77-88 78-56 60-90 97-89	L W L W	KURTH,TOMM 0-1-5 3-0-0 3-1-0 0-1-1 0-0-0	KENNEY,MAT 2-2-2 8-3-3 0-2-1 0-2-2 2-1-2	WOOD,BRAND 25-5-2 30-1-0 12-3-0 24-2-0 39-9-3	HALVORSEN, 0-0-0 DNP 2-0-0 0-2-0 DNP	MILOSEVIC, DNP 0-0-0 0-1-2 0-1-0 3-2-1	BROEKHOFF, 3-0-0 7-1-1 0-2-2 3-1-1 14-5-2	
at Ball State at #6/4 North Carolina IU-SOUTH BEND at #2/2 Michigan State at Georgia Southern vs Troy	11/13/09 11/15/09 11/19/09 11/22/09 11/27/09 11/28/09	78-88 77-88 78-56 60-90 97-89 64-80	L W L W	KURTH,TOMM 0-1-5 3-0-0 3-1-0 0-1-1 0-0-0 0-2-2	KENNEY,MAT 2-2-2 8-3-3 0-2-1 0-2-2 2-1-2 11-0-2	WOOD,BRAND 25-5-2 30-1-0 12-3-0 24-2-0 39-9-3 19-4-0	HALVORSEN, 0-0-0 DNP 2-0-0 0-2-0 DNP 1-0-2	MILOSEVIC, DNP 0-0-0 0-1-2 0-1-0 3-2-1 4-3-0	BROEKHOFF, 3-0-0 7-1-1 0-2-2 3-1-1 14-5-2 2-2-1	
at Ball State at #6/4 North Carolina IU-SOUTH BEND at #2/2 Michigan State at Georgia Southern vs Troy vs Arkansas-Fort Smith	11/13/09 11/15/09 11/19/09 11/22/09 11/27/09 11/28/09 11/29/09	78-88 77-88 78-56 60-90 97-89 64-80 86-74	L W L W L W	KURTH,TOMM 0-1-5 3-0-0 3-1-0 0-1-1 0-0-0 0-2-2 DNP	KENNEY,MAT 2-2-2 8-3-3 0-2-1 0-2-2 2-1-2 11-0-2 2-3-7	WOOD,BRAND 25-5-2 30-1-0 12-3-0 24-2-0 39-9-3 19-4-0 12-7-3	HALVORSEN, 0-0-0 DNP 2-0-0 0-2-0 DNP 1-0-2 DNP	MILOSEVIC, DNP 0-0-0 0-1-2 0-1-0 3-2-1 4-3-0 2-1-0	BROEKHOFF, 3-0-0 7-1-1 0-2-2 3-1-1 14-5-2 2-2-1 2-1-1	
at Ball State at #6/4 North Carolina IU-SOUTH BEND at #2/2 Michigan State at Georgia Southern vs Troy vs Arkansas-Fort Smith at #23/20 Butler	11/13/09 11/15/09 11/19/09 11/22/09 11/22/09 11/28/09 11/28/09 11/29/09 12/05/09	78-88 77-88 78-56 60-90 97-89 64-80 86-74 67-84	L W L W L W	KURTH,TOMM 0-1-5 3-0-0 3-1-0 0-1-1 0-0-1 0-2-2 DNP 6-1-2	KENNEY,MAT 2-2-2 8-3-3 0-2-1 0-2-2 2-1-2 2-1-2 11-0-2 2-3-7 3-1-0	WOOD,BRAND 25-5-2 30-1-0 12-3-0 24-2-0 39-9-3 19-4-0 12-7-3 7-1-2	HALVORSEN, 0-0-0 DNP 2-0-0 0-2-0 DNP 1-0-2 DNP 0-0-0	MILOSEVIC, DNP 0-0-0 0-1-2 0-1-0 3-2-1 4-3-0 2-1-0 0-2-0	BROEKHOFF, 3-0-0 7-1-1 0-2-2 3-1-1 14-5-2 2-2-1 2-2-1 2-1-1 2-2-0	
at Ball State at #6/4 North Carolina IU-SOUTH BEND at #2/2 Michigan State at Georgia Southern vs Troy vs Arkansas-Fort Smith at #23/20 Butler at #5/5 Purdue	11/13/09 11/15/09 11/19/09 11/22/09 11/27/09 11/28/09 11/29/09 12/05/09 12/09/09	78-88 77-88 78-56 60-90 97-89 64-80 86-74 67-84 62-86	L W L W L W L L	KURTH,TOMM 0-1-5 3-0-0 3-1-0 0-1-1 0-0-0 0-2-2 DNP 6-1-2 3-0-2	KENNEY,MAT 2-2-2 8-3-3 0-2-1 0-2-2 2-1-2 11-0-2 2-3-7 3-1-0 9-3-2	WOOD,BRAND 25-5-2 30-1-0 12-3-0 24-2-0 39-9-3 19-4-0 12-7-3 7-1-2 21-9-1	HALVORSEN, 0-0-0 DNP 2-0-0 0-2-0 DNP 1-0-2 DNP 0-0-0 1-2-0	MILOSEVIC, DNP 0-0-0 0-1-2 0-1-0 3-2-1 4-3-0 2-1-0 0-2-0 0-0-0	BROEKHOFF, 3-0-0 7-1-1 0-2-2 3-1-1 14-5-2 2-2-1 2-1-1 2-2-0 5-2-0	
at Ball State at #6/4 North Carolina IU-SOUTH BEND at #2/2 Michigan State at Georgia Southern vs Troy vs Arkansas-Fort Smith at #23/20 Butler at #5/5 Purdue TOLEDO	11/13/09 11/15/09 11/19/09 11/22/09 11/22/09 11/28/09 11/28/09 11/29/09 12/05/09	78-88 77-88 78-56 60-90 97-89 64-80 86-74 67-84 62-86 81-49	L W L W L W	KURTH,TOMM 0-1-5 3-0-0 3-1-0 0-1-1 0-0-1 0-2-2 DNP 6-1-2	KENNEY,MAT 2-2-2 8-3-3 0-2-1 0-2-2 2-1-2 2-1-2 11-0-2 2-3-7 3-1-0	WOOD,BRAND 25-5-2 30-1-0 12-3-0 24-2-0 39-9-3 19-4-0 12-7-3 7-1-2	HALVORSEN, 0-0-0 DNP 2-0-0 0-2-0 DNP 1-0-2 DNP 0-0-0	MILOSEVIC, DNP 0-0-0 0-1-2 0-1-0 3-2-1 4-3-0 2-1-0 0-2-0	BROEKHOFF, 3-0-0 7-1-1 0-2-2 3-1-1 14-5-2 2-2-1 2-2-1 2-1-1 2-2-0	
at Ball State at #6/4 North Carolina IU-SOUTH BEND at #2/2 Michigan State at Georgia Southern vs Troy vs Arkansas-Fort Smith at #23/20 Butler at #5/5 Purdue TOLEDO CONCORDIA (WIS.) at IPFW	11/13/09 11/15/09 11/19/09 11/22/09 11/27/09 11/28/09 11/29/09 12/05/09 12/09/09 12/12/09 12/19/09 12/19/09	78-88 77-88 78-56 60-90 97-89 64-80 86-74 67-84 62-86 81-49 83-57 72-75	L W L W L W L W	KURTH,TOMM 0-1-5 3-0-0 3-1-0 0-1-1 0-0-0 0-2-2 DNP 6-1-2 3-0-2 4-4-2 0-3-4 3-6-1	KENNEY,MAT 2-2-2 8-3-3 0-2-1 0-2-2 2-1-2 11-0-2 2-3-7 3-1-0 9-3-2 5-3-2 0-1-4 2-2-1	WOOD,BRAND 25-5-2 30-1-0 12-3-0 24-2-0 39-9-3 19-4-0 12-7-3 7-1-2 21-9-1 13-5-6 21-6-6 23-6-1	HALVORSEN, 0-0-0 DNP 2-0-0 0-2-0 DNP 1-0-2 DNP 0-0-0 1-2-0 4-0-1 0-2-2 DNP	MILOSEVIC, DNP 0-0-0 0-1-2 0-1-0 3-2-1 4-3-0 2-1-0 0-2-0 0-0-0 0-0-0 0-1-0 2-0-0 DNP	BROEKHOFF, 3-0-0 7-1-1 0-2-2 3-1-1 14-5-2 2-2-1 2-2-1 2-2-0 5-2-0 9-2-0 9-2-0 17-8-1 7-2-4	
at Ball State at #6/4 North Carolina IU-SOUTH BEND at #2/2 Michigan State at Georgia Southern vs Troy vs Arkansas-Fort Smith at #23/20 Butler at #5/5 Purdue TOLEDO CONCORDIA (WIS.) at IPFW at Akron	11/13/09 11/15/09 11/19/09 11/22/09 11/27/09 11/28/09 11/29/09 12/05/09 12/09/09 12/12/09 12/12/09 12/12/09 12/22/09	78-88 77-88 78-56 60-90 97-89 64-80 86-74 67-84 62-86 81-49 83-57 72-75 57-77	L W L W L U U U U U U U U U U	KURTH,TOMM 0-1-5 3-0-0 3-1-0 0-1-1 0-0-0 0-2-2 DNP 6-1-2 3-0-2 4-4-2 0-3-4 3-6-1 0-1-0	KENNEY,MAT 2-2-2 8-3-3 0-2-1 0-2-2 2-1-2 11-0-2 2-3-7 3-1-0 9-3-2 5-3-2 0-1-4 2-2-1 7-1-1	WOOD,BRAND 25-5-2 30-1-0 12:3-0 24-2-0 39-9-3 19-4-0 12-7-3 7-1-2 21-9-1 13-5-6 21-6-6 23-6-1 18-5-0	HALVORSEN, 0-0-0 DNP 2-0-0 0-2-0 DNP 1-0-2 DNP 0-0-0 1-2-0 4-0-1 0-2-2 DNP 1-0-0	MILOSEVIC, DNP 0-0-0 0-1-2 0-1-0 3-2-1 4-3-0 2-1-0 0-2-0 0-0-0 0-1-0 2-0-0 DNP DNP	BROEKHOFF, 3-0-0 7-1-1 0-2-2 3-1-1 14-5-2 2-2-1 2-1-1 2-2-0 5-2-0 9-2-0 9-2-0 17-8-1 7-2-4 5-1-1	
at Ball State at #6/4 North Carolina IU-SOUTH BEND at #2/2 Michigan State at Georgia Southern vs Troy vs Arkansas-Fort Smith at #23/20 Butler at #5/5 Purdue TOLEDO CONCORDIA (WIS.) at IPFW at Akron MILWAUKEE	11/13/09 11/15/09 11/19/09 11/22/09 11/27/09 11/28/09 11/29/09 12/05/09 12/05/09 12/09/09 12/12/09 12/12/09 12/12/09 12/22/09 12/27/09 12/27/09	78-88 77-88 78-56 60-90 97-89 64-80 86-74 67-84 62-86 81-49 83-57 72-75 57-77 55-54	L W L W L U W L U W W U U W	KURTH,TOMM 0-1-5 3-0-0 3-1-0 0-1-1 0-0-0 0-2-2 DNP 6-1-2 3-0-2 4-4-2 0-3-4 3-6-1 0-1-0 0-2-2	KENNEY,MAT 2-2-2 8-3-3 0-2-1 0-2-2 2-1-2 11-0-2 2-3-7 3-1-0 9-3-2 5-3-2 0-1-4 2-2-1 7-1-1 10-2-2	WOOD,BRAND 25-5-2 30-1-0 12:3-0 24-2-0 39-9-3 19-4-0 12-7-3 7-1-2 21-9-1 13-5-6 21-6-6 23-6-1 18-5-0 22-5-2	HALVORSEN, 0-0-0 DNP 2-0-0 0-2-0 DNP 1-0-2 DNP 0-0-0 1-2-0 4-0-1 0-2-2 DNP 1-0-0 DNP 1-0-0 DNP	MILOSEVIC, DNP 0-0-0 0-1-2 0-1-0 3-2-1 4-3-0 2-1-0 0-2-0 0-2-0 0-1-0 2-0-0 DNP DNP DNP	BROEKHOFF, 3-0-0 7-1-1 0-2-2 3-1-1 14-5-2 2-2-1 2-1-1 2-2-0 5-2-0 9-2-0 9-2-0 17-8-1 7-2-4 5-1-1 3-0-0	
at Ball State at #6/4 North Carolina IU-SOUTH BEND at #2/2 Michigan State at Georgia Southern vs Troy vs Arkansas-Fort Smith at #23/20 Butler at #5/5 Purdue TOLEDO CONCORDIA (WIS.) at IPFW at Akron MILWAUKEE GREEN BAY	11/13/09 11/15/09 11/15/09 11/22/09 11/22/09 11/28/09 11/29/09 12/05/09 12/09/09 12/12/09 12/12/09 12/12/09 12/27/09 12/27/09 12/27/09 12/27/09 01/02/10	78-88 77-88 78-56 60-90 97-89 64-80 86-74 67-84 62-86 81-49 83-57 57-77 55-54 58-64	L W L W L W L U W L U U L	KURTH,TOMM 0-1-5 3-0-0 3-1-0 0-1-1 0-0-0 0-2-2 DNP 6-1-2 3-0-2 4-4-2 0-3-4 3-6-1 0-1-0 0-2-2 2-1-1	KENNEY,MAT 2-2-2 8-3-3 0-2-1 0-2-2 2-1-2 11-0-2 2-3-7 3-1-0 9-3-2 5-3-2 0-1-4 2-2-1 7-1-1 10-2-2 0-0-2	WOOD,BRAND 25-5-2 30-1-0 12-3-0 24-2-0 39-9-3 19-4-0 12-7-3 7-1-2 21-9-1 13-5-6 21-6-6 23-6-1 18-5-0 22-5-2 18-8-1	HALVORSEN, 0-0-0 DNP 2-0-0 0-2-0 DNP 1-0-2 DNP 0-0-0 1-2-0 4-0-1 0-2-2 DNP 1-0-0 DNP 1-0-0 DNP DNP	MILOSEVIC, DNP 0-0-0 0-1-2 0-1-0 3-2-1 4-3-0 2-1-0 0-2-0 0-2-0 0-1-0 2-0-0 DNP DNP DNP DNP DNP	BROEKHOFF, 3-0-0 7-1-1 0-2-2 3-1-1 14-5-2 2-2-1 2-1-1 2-2-0 5-2-0 9-2-0 17-8-1 7-2-4 5-1-1 3-0-0 0-3-0	
at Ball State at #6/4 North Carolina IU-SOUTH BEND at #2/2 Michigan State at Georgia Southern vs Troy vs Arkansas-Fort Smith at #23/20 Butler at #5/5 Purdue TOLEDO CONCORDIA (WIS.) at IPFW at Akron MILWAUKEE GREEN BAY at Detroit	11/13/09 11/15/09 11/15/09 11/22/09 11/22/09 11/28/09 11/29/09 12/09/09 12/09/09 12/12/09 12/12/09 12/12/09 12/22/09 12/27/09 12/27/09 12/27/09 01/02/10 01/08/10	78-88 77-88 78-56 60-90 97-89 64-80 86-74 67-84 62-86 81-49 83-57 72-75 55-54 55-54 58-64 67-77	L W L W L W L W L L W L L L	KURTH,TOMM 0-1-5 3-0-0 3-1-0 0-1-1 0-0-0 0-2-2 DNP 6-1-2 3-0-2 4-4-2 0-3-4 3-6-1 0-1-0 0-2-2 2-1-1 3-4-1	KENNEY,MAT 2-2-2 8-3-3 0-2-1 0-2-2 2-1-2 2-1-2 11-0-2 2-3-7 3-1-0 9-3-2 5-3-2 0-1-4 2-2-1 7-1-1 7-1-1 10-2-2 0-0-2 0-0-2 5-2-4	WOOD,BRAND 25-5-2 30-1-0 12-3-0 24-2-0 39-9-3 19-4-0 12-7-3 7-1-2 21-9-1 13-5-6 21-6-6 23-6-1 18-5-0 22-5-2 18-8-1 13-2-3	HALVORSEN, 0-0-0 DNP 2-0-0 0-2-0 DNP 1-0-2 DNP 0-0-0 1-2-0 4-0-1 0-2-2 DNP 1-0-0 DNP 1-0-0 DNP DNP DNP	MILOSEVIC, DNP 0-0-0 0-1-2 0-1-0 3-2-1 4-3-0 2-1-0 0-2-0 0-2-0 0-0-0 0-1-0 2-0-0 DNP DNP DNP DNP DNP 2-0-0	BROEKHOFF, 3-0-0 7-1-1 0-2-2 3-1-1 14-5-2 2-2-1 2-1-1 2-2-0 5-2-0 9-2-0 17-8-1 7-2-4 5-1-1 3-0-0 0-3-0 0-3-0 0-2-0	
at Ball State at #6/4 North Carolina IU-SOUTH BEND at #2/2 Michigan State at Georgia Southern vs Troy vs Arkansas-Fort Smith at #23/20 Butler at #5/5 Purdue TOLEDO CONCORDIA (WIS.) at IPFW at Akron MILWAUKEE GREEN BAY at Detroit at Wright State	11/13/09 11/15/09 11/19/09 11/22/09 11/28/09 11/28/09 11/29/09 12/05/09 12/05/09 12/09/09 12/12/09 12/12/09 12/22/09 12/22/09 12/27/09 12/27/09 01/02/10 01/08/10 01/10/10	78-88 77-88 78-56 60-90 97-89 64-80 86-74 67-84 67-84 67-84 67-84 83-57 72-75 57-77 55-54 58-64 67-77 57-59	L L W L W L L W L L W L L L L L L L L L	KURTH,TOMM 0-1-5 3-0-0 3-1-0 0-1-1 0-0-0 0-2-2 DNP 6-1-2 3-0-2 4-4-2 0-3-4 3-6-1 0-1-0 0-2-2 2-1-1 3-4-1 5-2-3	KENNEY,MAT 2-2-2 8-3-3 0-2-1 0-2-2 2-1-2 11-0-2 2-3-7 3-1-0 9-3-2 5-3-2 0-1-4 2-2-1 7-1-1 10-2-2 0-0-2 5-2-4 3-3-3	WOOD,BRAND 25-5-2 30-1-0 12-3-0 24-2-0 39-9-3 19-4-0 12-7-3 7-1-2 21-9-1 13-5-6 21-6-6 23-6-1 18-5-0 22-5-2 18-8-1 13-2-3 6-5-5	HALVORSEN, 0-0-0 DNP 2-0-0 0-2-0 DNP 1-0-2 DNP 0-0-0 1-2-0 4-0-1 0-2-2 DNP 1-0-0 DNP 1-0-0 DNP DNP DNP DNP	MILOSEVIC, DNP 0-0-0 0-1-2 0-1-0 3-2-1 4-3-0 2-1-0 0-2-0 0-2-0 0-1-0 2-0-0 DNP DNP DNP DNP DNP DNP 2-0-0 DNP	BROEKHOFF, 3-0-0 7-1-1 0-2-2 3-1-1 14-5-2 2-2-1 2-1-1 2-2-0 5-2-0 9-2-0 17-8-1 7-2-4 5-1-1 3-0-0 0-3-0 0-2-0 5-2-1	
at Ball State at #6/4 North Carolina IU-SOUTH BEND at #2/2 Michigan State at Georgia Southern vs Troy vs Arkansas-Fort Smith at #23/20 Butler at #5/5 Purdue TOLEDO CONCORDIA (WIS.) at IPFW at Akron MILWAUKEE GREEN BAY at Detroit	11/13/09 11/15/09 11/12/09 11/22/09 11/28/09 11/28/09 11/28/09 12/05/09 12/05/09 12/09/09 12/12/09 12/12/09 12/27/09 12/27/09 12/27/09 12/27/09 12/27/09 12/27/09 12/27/09 12/27/09 12/27/09 12/27/09 12/27/09 12/27/09 12/27/09 12/27/09 12/27/09 12/27/09 12/27/09 12/27/09 12/12/09 01/02/10 01/02/10 01/10/10 01/14/10 01/16/10	78-88 77-88 78-56 60-90 97-89 64-80 86-74 67-84 62-86 81-49 83-57 72-75 55-54 55-54 58-64 67-77	L W L W L W L W L L W L L L	KURTH,TOMM 0-1-5 3-0-0 3-1-0 0-1-1 0-0-0 0-2-2 DNP 6-1-2 3-0-2 4-4-2 0-3-4 3-6-1 0-1-0 0-2-2 2-1-1 3-4-1 3-4-1 5-2-3 3-3-1 3-3-5	KENNEY,MAT 2-2-2 8-3-3 0-2-1 0-2-2 2-1-2 11-0-2 2-3-7 3-1-0 9-3-2 9-3-2 0-3-2 0-1-4 2-2-1 7-1-1 10-2-2 0-0-2 5-2-4 3-0-0 0-0-0 0-1-2	WOOD,BRAND 25-5-2 30-1-0 12-3-0 24-2-0 39-9-3 19-4-0 12-7-3 7-1-2 21-9-1 13-5-6 21-6-6 23-6-1 18-5-0 22-5-2 18-8-1 13-2-3 6-5-5 20-6-6 17-4-2	HALVORSEN, 0-0-0 DNP 2-0-0 0-2-0 DNP 1-0-2 DNP 0-0-0 1-2-0 4-0-1 0-2-2 DNP 1-0-0 DNP 1-0-0 DNP DNP DNP DNP DNP DNP DNP	MILOSEVIC, DNP 0-0-0 0-1-2 0-1-0 3-2-1 4-3-0 2-1-0 0-2-0 0-0-0 0-1-0 2-0-0 DNP DNP DNP DNP DNP 2-0-0 DNP DNP DNP DNP DNP	BROEKHOFF, 3-0-0 7-1-1 0-2-2 3-1-1 14-5-2 2-2-1 2-1-1 2-2-0 5-2-0 9-2-0 17-8-1 7-2-4 5-1-1 3-0-0 0-3-0 0-3-0 0-2-0 5-2-1 3-5-1 13-8-3	
at Ball State at #6/4 North Carolina IU-SOUTH BEND at #2/2 Michigan State at Georgia Southern vs Troy vs Arkansas-Fort Smith at #23/20 Butler at #5/5 Purdue TOLEDO CONCORDIA (WIS.) at IPFW at Akron MILWAUKEE GREEN BAY at Detroit at Wright State YOUNGSTOWN STATE CLEVELAND STATE at UIC	11/13/09 11/15/09 11/15/09 11/22/09 11/22/09 11/28/09 11/29/09 12/05/09 12/09/09 12/12/09 12/12/09 12/12/09 12/27/09 12/27/09 12/27/09 12/27/09 12/27/09 12/27/09 01/02/10 01/08/10 01/14/10 01/16/10 01/21/10	78-88 77-88 78-56 60-90 97-89 64-80 86-74 67-84 62-86 81-49 83-57 72-75 57-77 55-54 83-57 72-75 57-77 55-54 58-64 67-77 57-59 70-66 78-71 64-58	L W W U W U U W W U U U U U U U U U U U	KURTH,TOMM 0-1-5 3-0-0 3-1-0 0-1-1 0-0-0 0-2-2 DNP 6-1-2 3-0-2 4-4-2 0-3-4 3-6-1 0-1-0 0-2-2 2-1-1 3-4-1 5-2-3 3-3-1 3-3-5 0-1-1	KENNEY,MAT 2-2-2 8-3-3 0-2-1 0-2-2 2-1-2 11-0-2 2-3-7 3-1-0 9-3-2 9-3-2 9-3-2 0-1-4 2-2-1 7-1-1 10-2-2 0-0-2 5-2-4 3-3-3 0-0-0 0-1-2 0-0-1	WOOD,BRAND 25-5-2 30-1-0 12-3-0 24-2-0 39-9-3 19-4-0 12-7-3 7-1-2 21-9-1 13-5-6 21-6-6 23-6-1 18-5-0 22-5-2 18-8-1 13-2-3 6-5-5 20-6-6 17-4-2 16-2-0	HALVORSEN, 0-0-0 DNP 2-0-0 0-2-0 DNP 1-0-2 DNP 0-0-0 1-2-0 4-0-1 0-2-2 DNP 1-0-0 DNP 0NP DNP DNP DNP DNP DNP DNP DNP DNP DNP	MILOSEVIC, DNP 0-0-0 0-1-2 0-1-0 3-2-1 4-3-0 2-1-0 0-2-0 0-0-0 0-1-0 2-0-0 DNP DNP DNP DNP DNP DNP DNP DNP DNP DNP	BROEKHOFF, 3-0-0 7-1-1 0-2-2 3-1-1 14-5-2 2-2-1 2-1-1 2-2-0 5-2-0 9-2-0 9-2-0 9-2-0 17-8-1 7-2-4 5-1-1 3-0-0 0-3-0 0-2-0 5-2-1 3-5-1 13-8-3 4-9-0	
at Ball State at #6/4 North Carolina IU-SOUTH BEND at #2/2 Michigan State at Georgia Southern vs Troy vs Arkansas-Fort Smith at #23/20 Butler at #5/5 Purdue TOLEDO CONCORDIA (WIS.) at IPFW at Akron MILWAUKEE GREEN BAY at Detroit at Wright State YOUNGSTOWN STATE CLEVELAND STATE at UIC at Loyola	11/13/09 11/15/09 11/15/09 11/22/09 11/22/09 11/29/09 12/05/09 12/05/09 12/12/09 12/12/09 12/12/09 12/27/09 12/27/09 12/27/09 12/27/09 01/02/10 01/08/10 01/10/10 01/16/10 01/21/10 01/23/10	78-88 77-88 78-56 60-90 97-89 64-80 86-74 67-84 62-86 81-49 83-57 72-75 57-77 55-54 83-64 67-77 57-59 70-66 78-71 64-58 86-67	L W U W L U W U L U W U L U W W W W W W	KURTH,TOMM 0-1-5 3-0-0 3-1-0 0-1-1 0-0-0 0-2-2 DNP 6-1-2 3-0-2 4-4-2 0-3-4 3-6-1 0-1-0 0-2-2 2-1-1 3-4-1 5-2-3 3-3-1 3-3-5 0-1-1 0-1-2	KENNEY,MAT 2-2-2 8-3-3 0-2-1 0-2-2 2-1-2 11-0-2 2-3-7 3-1-0 9-3-2 5-3-2 0-1-4 2-2-1 7-1-1 10-2-2 0-0-2 5-2-4 3-3-3 0-0-0 0-1-2 0-0-1 5-0-1	WOOD,BRAND 25-5-2 30-1-0 12-3-0 24-2-0 39-9-3 19-4-0 12-7-3 7-1-2 21-9-1 13-5-6 23-6-1 18-5-0 22-5-2 18-8-1 13-2-3 6-5-5 20-6-6 116-2-0 14-6-4	HALVORSEN, 0-0-0 DNP 2-0-0 DNP 1-0-2 DNP 0-0-0 1-2-0 4-0-1 0-2-2 DNP 1-0-0 DNP 1-0-0 DNP DNP DNP DNP DNP DNP DNP DNP DNP DNP	MILOSEVIC, DNP 0-0-0 0-1-2 0-1-0 3-2-1 4-3-0 2-1-0 0-2-0 0-0-0 0-1-0 2-0-0 DNP DNP DNP DNP DNP DNP DNP DNP DNP DNP	BROEKHOFF, 3-0-0 7-1-1 0-2-2 3-1-1 14-5-2 2-2-1 2-1-1 2-2-0 5-2-0 9-2-0 9-2-0 17-8-1 7-2-4 5-1-1 3-0-0 0-3-0 0-2-0 5-2-1 3-5-1 13-8-3 4-9-0 20-3-0	
at Ball State at #6/4 North Carolina IU-SOUTH BEND at #2/2 Michigan State at Georgia Southern vs Troy vs Arkansas-Fort Smith at #23/20 Butler at #5/5 Purdue TOLEDO CONCORDIA (WIS.) at IPFW at Akron MILWAUKEE GREEN BAY at Detroit at Wright State YOUNGSTOWN STATE CLEVELAND STATE at UIC at Loyola at Milwaukee	11/13/09 11/15/09 11/15/09 11/22/09 11/22/09 11/29/09 12/05/09 12/05/09 12/12/09 12/12/09 12/12/09 12/12/09 12/27/09 12/27/09 12/27/09 12/27/09 01/02/10 01/08/10 01/16/10 01/16/10 01/21/10 01/23/10 01/29/10	78-88 77-88 78-56 60-90 97-89 64-80 86-74 67-84 62-86 81-49 83-57 72-75 57-77 55-54 83-57 72-75 57-77 55-54 58-64 67-77 57-59 70-66 78-71 64-58 86-67 82-85	L W L W L L W U L L W U L L U W U L L U W U L L U W U L U U U U	KURTH,TOMM 0-1-5 3-0-0 3-1-0 0-1-1 0-0-0 0-2-2 DNP 6-1-2 3-0-2 4-4-2 0-3-4 3-6-1 0-1-0 0-2-2 2-1-1 3-4-1 5-2-3 3-3-5 0-1-1 0-1-2 0-1-3	KENNEY,MAT 2-2-2 8-3-3 0-2-1 0-2-2 2-1-2 11-0-2 2-3-7 3-1-0 9-3-2 5-3-2 0-1-4 2-2-1 7-1-1 10-2-2 0-0-2 5-2-4 3-3-3 0-0-0 0-1-2 0-0-1 5-0-1 5-0-1 9-4-3	WOOD,BRAND 25-5-2 30-1-0 12-3-0 24-2-0 39-9-3 19-4-0 12-7-3 7-1-2 21-9-1 13-5-6 21-6-6 21-6-6 21-6-6 23-6-1 18-5-0 22-5-2 18-8-1 13-2-3 6-5-5 20-6-6 17-4-2 16-2-0 14-6-4 12-8-6	HALVORSEN, 0-0-0 DNP 2-0-0 0-2-0 DNP 1-0-2 DNP 0-0-0 1-2-0 4-0-1 0-2-2 DNP 1-0-0 DNP 1-0-0 DNP DNP DNP DNP DNP DNP DNP DNP DNP DNP	MILOSEVIC, DNP 0-0-1-2 0-1-0 3-2-1 4-3-0 2-1-0 0-2-0 0-0-0 0-1-0 2-0-0 DNP DNP DNP DNP DNP 2-0-0 DNP DNP DNP DNP DNP DNP DNP DNP DNP 0-0-0 DNP	BROEKHOFF, 3-0-0 7-1-1 0-2-2 3-1-1 14-5-2 2-2-1 2-1-1 2-2-0 5-2-0 9-2-0 9-2-0 9-2-0 9-2-0 5-2-1 3-0-0 0-3-0 0-2-0 5-2-1 3-5-1 13-8-3 4-9-0 20-3-0 8-5-1	
at Ball State at #6/4 North Carolina IU-SOUTH BEND at #2/2 Michigan State at Georgia Southern vs Troy vs Arkansas-Fort Smith at #23/20 Butler at #5/5 Purdue TOLEDO CONCORDIA (WIS.) at IPFW at Akron MILWAUKEE GREEN BAY at Detroit at Wright State YOUNGSTOWN STATE CLEVELAND STATE at UIC at Loyola at Milwaukee at Green Bay	11/13/09 11/15/09 11/15/09 11/22/09 11/22/09 11/29/09 12/05/09 12/05/09 12/05/09 12/09/09 12/12/09 12/12/09 12/12/09 12/27/09 12/27/09 12/27/09 12/27/09 01/02/10 01/16/10 01/23/10 01/23/10 01/29/10 01/31/10	78-88 77-88 78-56 60-90 97-89 64-80 86-74 67-84 62-86 81-49 83-57 72-75 57-77 55-54 83-57 72-75 57-77 55-54 58-64 67-77 57-59 70-66 78-71 64-58 86-67 82-85 84-79	L W L W U U W U U U U U U U U U U U U U	KURTH,TOMM 0-1-5 3-0-0 3-1-0 0-1-1 0-0-0 0-2-2 DNP 6-1-2 3-0-2 4-4-2 0-3-4 3-6-1 0-1-0 0-2-2 2-1-1 3-4-1 5-2-3 3-3-1 3-3-5 0-1-1 0-1-2 0-1-3 6-3-1	KENNEY,MAT 2-2-2 8-3-3 0-2-1 0-2-2 2-1-2 11-0-2 2-3-7 3-1-0 9-3-2 5-3-2 0-1-4 2-2-1 7-1-1 10-2-2 0-0-2 5-2-4 3-3-3 0-0-0 0-1-2 0-0-1 5-0-1 5-0-1 9-4-3 11-2-4	WOOD,BRAND 25-5-2 30-1-0 12-3-0 24-2-0 39-9-3 19-4-0 12-7-3 7-1-2 21-9-1 13-5-6 21-6-6 21-6-6 23-6-1 18-5-0 22-5-2 18-8-1 13-2-3 6-5-5 20-6-6 17-4-2 16-2-0 14-6-4 12-8-6 26-4-2	HALVORSEN, 0-0-0 DNP 2-0-0 0-2-0 DNP 1-0-2 DNP 0-0-0 1-2-0 4-0-1 0-2-2 DNP 1-0-0 DNP 1-0-0 DNP DNP DNP DNP DNP DNP DNP DNP	MILOSEVIC, DNP 0-0-0 0-1-2 0-1-0 3-2-1 4-3-0 2-1-0 0-2-0 0-0-0 0-1-0 2-0-0 DNP DNP DNP DNP DNP DNP DNP DNP	BROEKHOFF, 3-0-0 7-1-1 0-2-2 3-1-1 14-5-2 2-2-1 2-1-1 2-2-0 5-2-0 9-2-0 9-2-0 17-8-1 7-2-4 5-1-1 3-0-0 0-3-0 0-2-0 5-2-1 3-5-1 13-8-3 4-9-0 20-3-0 8-5-1 10-4-3	
at Ball State at #6/4 North Carolina IU-SOUTH BEND at #2/2 Michigan State at Georgia Southern vs Troy vs Arkansas-Fort Smith at #23/20 Butler at #5/5 Purdue TOLEDO CONCORDIA (WIS.) at IPFW at Akron MILWAUKEE GREEN BAY at Detroit at Wright State YOUNGSTOWN STATE CLEVELAND STATE at UIC at Loyola at Milwaukee at Green Bay WRIGHT STATE	11/13/09 11/15/09 11/12/09 11/22/09 11/22/09 11/28/09 11/28/09 12/05/09 12/05/09 12/12/09 12/12/09 12/12/09 12/12/09 12/27/09 12/27/09 12/27/09 12/27/09 12/27/09 01/02/10 01/02/10 01/16/10 01/23/10 01/23/10 01/29/10 01/31/10 02/04/10	78-88 77-88 78-56 60-90 97-89 64-80 86-74 67-84 62-86 81-49 83-57 72-75 57-77 55-54 58-64 78-71 64-58 86-67 78-71 64-58 86-67 82-85 84-79 71-75	L W L W L W W L L W W U L L U W W U L L U W U L U L	KURTH,TOMM 0-1-5 3-0-0 3-1-0 0-1-1 0-0-0 0-2-2 DNP 6-1-2 3-0-2 4-4-2 0-3-4 3-6-1 0-1-0 0-2-2 2-1-1 3-4-1 5-2-3 3-3-1 3-3-5 0-1-1 0-1-2 0-1-3 6-3-1 0-1-0	KENNEY,MAT 2-2-2 8-3-3 0-2-1 0-2-2 2-1-2 11-0-2 2-3-7 3-1-0 9-3-2 5-3-2 0-1-4 2-2-1 7-1-1 10-2-2 0-0-2 5-2-4 3-3-3 0-0-0 0-1-2 0-0-1 5-0-1 9-4-3 11-2-4 0-1-1	WOOD,BRAND 25-5-2 30-1-0 12-3-0 24-2-0 39-9-3 19-4-0 12-7-3 7-1-2 21-9-1 13-5-6 21-6-6 23-6-1 18-5-0 22-5-2 18-8-1 13-2-3 6-5-5 20-6-6 17-4-2 16-2-0 14-6-4 12-8-6 26-4-2 18-9-3	HALVORSEN, 0-0-0 DNP 2-0-0 0-2-0 DNP 1-0-2 DNP 0-0-0 1-2-0 4-0-1 0-2-2 DNP 1-0-0 DNP 1-0-0 DNP DNP DNP DNP DNP DNP DNP DNP DNP DNP	MILOSEVIC, DNP 0-0-0 0-1-2 0-1-0 3-2-1 4-3-0 2-1-0 0-2-0 0-2-0 0-1-0 2-0-0 DNP DNP DNP DNP DNP DNP DNP DNP	BROEKHOFF, 3-0-0 7-1-1 0-2-2 3-1-1 14-5-2 2-2-1 2-1-1 2-2-0 5-2-0 9-2-0 9-2-0 17-8-1 7-2-4 5-1-1 3-0-0 0-3-0 0-3-0 0-2-0 5-2-1 3-5-1 13-8-3 4-9-0 20-3-0 8-5-1 10-4-3 7-13-0	
at Ball State at #6/4 North Carolina IU-SOUTH BEND at #2/2 Michigan State at Georgia Southern vs Troy vs Arkansas-Fort Smith at #23/20 Butler at #3/20 Butler at Wils.) at IPFW at Akron MILWAUKEE GREEN BAY at Detroit at Wright State YOUNGSTOWN STATE CLEVELAND STATE at UIC at Loyola at Milwaukee at Green Bay WRIGHT STATE DETROIT	11/13/09 11/15/09 11/12/09 11/22/09 11/22/09 11/28/09 11/28/09 12/05/09 12/05/09 12/09/09 12/12/09 12/12/09 12/27/09 01/08/10 01/10/10 01/22/10 01/23/10 01/20/10 01/20/10 01/20/10 01/20/10 01/20/10 00/00/10 00/00/10 00/00/00 00/00/00 00/00/00 00/00/00 00/00/	78-88 77-88 78-56 60-90 97-89 64-80 86-74 67-84 62-86 81-49 83-57 72-75 57-77 55-54 58-67 72-75 57-59 70-66 78-71 64-58 86-67 82-85 84-79 71-75 74-70	L W L W U L W U L U W U L U W W U L W W U L W W U L W W U L W W U L W U U W U L U L	KURTH,TOMM 0-1-5 3-0-0 3-1-0 0-1-1 0-0-0 0-2-2 DNP 6-1-2 3-0-2 4-4-2 0-3-4 3-6-1 0-1-0 0-2-2 2-1-1 3-4-1 5-2-3 3-3-1 3-3-5 0-1-1 0-1-2 0-1-3 6-3-1 0-1-0 5-4-0	KENNEY,MAT 2-2-2 8-3-3 0-2-1 0-2-2 2-1-2 11-0-2 2-3-7 3-1-0 9-3-2 5-3-2 0-1-4 2-2-1 7-1-1 10-2-2 0-0-2 5-2-4 3-3-3 0-0-0 0-1-2 0-0-1 5-0-1 9-4-3 11-2-4 0-1-1 2-2-2	WOOD,BRAND 25-5-2 30-1-0 12-3-0 24-2-0 39-9-3 19-4-0 12-7-3 7-1-2 21-9-1 13-5-6 21-6-6 23-6-1 18-5-0 22-5-2 18-8-1 13-2-3 6-5-5 20-6-6 17-4-2 16-2-0 14-6-4 12-8-6 26-4-2 18-9-3 18-3-2	HALVORSEN, 0-0-0 DNP 2-0-0 0-2-0 DNP 1-0-2 DNP 0-0-0 1-2-0 4-0-1 0-2-2 DNP 1-0-0 DNP DNP DNP DNP DNP DNP DNP DNP	MILOSEVIC, DNP 0-0-0 0-1-2 0-1-0 3-2-1 4-3-0 2-1-0 0-2-0 0-0-0 0-1-0 2-0-0 DNP DNP DNP DNP DNP DNP 2-0-0 DNP DNP DNP DNP DNP DNP DNP DNP DNP DNP	BROEKHOFF, 3-0-0 7-1-1 0-2-2 3-1-1 14-5-2 2-2-1 2-1-1 2-2-0 9-2-0 9-2-0 17-8-1 7-2-4 5-1-1 3-0-0 0-3-0 0-2-0 5-2-1 3-5-1 13-8-3 4-9-0 20-3-0 8-5-1 10-4-3 7-13-0 3-11-1	
at Ball State at #6/4 North Carolina IU-SOUTH BEND at #2/2 Michigan State at Georgia Southern vs Troy vs Arkansas-Fort Smith at #23/20 Butler at #5/5 Purdue TOLEDO CONCORDIA (WIS.) at IPFW at Akron MILWAUKEE GREEN BAY at Detroit at Wright State YOUNGSTOWN STATE CLEVELAND STATE at UIC at Loyola at Milwaukee at Green Bay WRIGHT STATE	11/13/09 11/15/09 11/12/09 11/22/09 11/28/09 11/28/09 11/29/09 12/05/09 12/05/09 12/09/09 12/12/09 12/12/09 12/27/09 12/27/09 12/27/09 12/27/09 12/27/09 12/27/09 12/27/09 12/27/09 12/27/09 12/27/09 01/02/10 01/10/10 01/16/10 01/23/10 01/29/10 01/31/10 02/04/10 02/04/10 02/06/10 02/08/10 2/11/10	78-88 77-88 78-56 60-90 97-89 64-80 86-74 62-86 81-49 83-57 72-75 57-57 55-54 83-64 67-77 57-59 70-66 78-71 64-58 86-67 82-85 84-79 71-75 74-70 83-82 71-80	L W L W L W W L L W W U L L U W W U L L U W U L U L	KURTH,TOMM 0-1-5 3-0-0 3-1-0 0-1-1 0-0-0 0-2-2 DNP 6-1-2 3-0-2 4-4-2 0-3-4 3-6-1 0-1-0 0-2-2 2-1-1 3-4-1 5-2-3 3-3-1 3-3-5 0-1-1 0-1-2 0-1-3 6-3-1 0-1-0	KENNEY,MAT 2-2-2 8-3-3 0-2-1 0-2-2 2-1-2 11-0-2 2-3-7 3-1-0 9-3-2 5-3-2 0-1-4 2-2-1 7-1-1 10-2-2 0-0-2 5-2-4 3-3-3 0-0-0 0-1-2 0-0-1 5-0-1 9-4-3 11-2-4 0-1-1 2-2-2 3-6-4 6-3-0	WOOD, BRAND 25-5-2 30-1-0 12-3-0 24-2-0 39-9-3 19-4-0 12-7-3 7-1-2 21-9-1 13-5-6 21-6-6 23-6-1 18-5-0 22-5-2 18-8-1 13-2-3 6-5-5 20-6-6 17-4-2 16-2-0 14-6-4 12-8-6 26-4-2 18-9-3 18-3-2 18-3-2 18-3-2 18-3-2 18-3-2 14-3-1	HALVORSEN, 0-0-0 DNP 2-0-0 0-2-0 DNP 1-0-2 DNP 0-0-0 1-2-0 4-0-1 0-2-2 DNP 1-0-0 DNP DNP DNP DNP DNP DNP DNP DNP	MILOSEVIC, DNP 0-0-0 0-1-2 0-1-0 3-2-1 4-3-0 2-1-0 0-2-0 0-0-0 0-1-0 2-0-0 DNP DNP DNP DNP DNP DNP DNP DNP DNP DNP	BROEKHOFF, 3-0-0 7-1-1 0-2-2 3-1-1 14-5-2 2-2-1 2-1-1 2-2-0 5-2-0 9-2-0 17-8-1 7-2-4 5-1-1 3-0-0 0-3-0 0-2-0 5-2-1 3-5-1 13-8-3 4-9-0 20-3-0 8-5-1 10-4-3 7-13-0 3-5-1 10-4-3 7-13-0 3-5-1 10-4-3 7-13-0 3-5-1 10-4-3 7-13-0 3-11-1 18-9-0 1-2-0	
at Ball State at #6/4 North Carolina IU-SOUTH BEND at #2/2 Michigan State at Georgia Southern vs Troy vs Arkansas-Fort Smith at #23/20 Butler at #5/5 Purdue TOLEDO CONCORDIA (WIS.) at IPFW at Akron MILWAUKEE GREEN BAY at Detroit at Wright State YOUNGSTOWN STATE CLEVELAND STATE at UIC at Loyola at Milwaukee at Green Bay WRIGHT STATE DETROIT UIC at Cleveland State at Youngstown State	11/13/09 11/15/09 11/15/09 11/22/09 11/22/09 11/28/09 11/29/09 12/05/09 12/09/09 12/12/09 12/12/09 12/27/09 12/27/09 12/27/09 12/27/09 12/27/09 12/27/09 12/27/09 12/27/09 12/27/09 12/27/09 12/27/09 01/02/10 01/02/10 01/12/10 01/23/10 02/06/10 02/08/10 2/11/10 2/13/10	78-88 77-88 78-56 60-90 97-89 64-80 86-74 67-84 62-86 81-49 83-57 72-75 57-77 55-54 83-64 67-77 57-59 70-66 78-71 64-58 86-67 82-85 84-79 71-75 74-70 83-82 71-80 77-75	L W L W U L U W U L U W U L U W W U L U W W W U U U W W W W	KURTH,TOMM           0-1-5           3-0-0           3-1-0           0-1-1           0-0-0           0-2-2           DNP           6-1-2           3-0-2           4-4-2           0-3-4           3-6-1           0-1-0           0-2-2           2-1-1           3-4-1           5-2-3           3-3-1           3-3-5           0-1-1           0-1-2           0-1-3           6-3-1           0-1-0           5-4-0           3-1-0           3-3-0	KENNEY,MAT           2-2-2           8-33           0-2-1           0-2-2           2-1-2           11-0-2           2-3-7           3-1-0           9-3-2           5-3-2           0-1-4           2-2-1           7-1-1           10-2-2           0-1-4           2-2-1           7-1-1           10-2-2           0-0-2           5-2-4           3-3-3           0-0-1           5-0-1           9-4-3           11-2-4           0-1-1           2-2-2           3-6-4           6-3-0           15-8-5	WOOD, BRAND 25-5-2 30-1-0 12-3-0 24-2-0 39-9-3 19-4-0 12-7-3 7-1-2 21-9-1 13-5-6 23-6-1 18-5-0 22-5-2 18-8-1 13-2-3 6-5-5 20-6-6 17-4-2 16-2-0 14-6-4 12-8-6 26-4-2 18-9-3 18-3-2 18-3-2 18-3-2 14-3-1 22-2-3	HALVORSEN, 0-0-0 DNP 2-0-0 0-2-0 DNP 1-0-2 DNP 0-0-0 1-2-0 4-0-1 0-2-2 DNP 1-0-0 DNP 0NP DNP DNP DNP DNP DNP DNP DNP DNP DNP D	MILOSEVIC, DNP 0-0-1-2 0-1-0 3-2-1 4-3-0 2-1-0 0-2-0 0-0-0 0-1-0 2-0-0 DNP DNP DNP DNP DNP DNP DNP DNP DNP DNP	BROEKHOFF, 3-0-0 7-1-1 0-2-2 3-1-1 14-5-2 2-2-1 2-1-1 2-2-0 5-2-0 9-2-0 9-2-0 17-8-1 7-2-4 5-1-1 3-0-0 0-3-0 0-2-0 5-2-1 3-5-1 13-8-3 4-9-0 20-3-0 8-5-1 10-4-3 7-13-0 3-5-1 10-4-3 7-13-0 3-11-1 18-9-0 1-2-0 0-4-1	
at Ball State at #6/4 North Carolina IU-SOUTH BEND at #2/2 Michigan State at Georgia Southern vs Troy vs Arkansas-Fort Smith at #23/20 Butler at #5/5 Purdue TOLEDO CONCORDIA (WIS.) at IPFW at Akron MILWAUKEE GREEN BAY at Detroit at Wright State YOUNGSTOWN STATE CLEVELAND STATE at UIC at Loyola at Milwaukee at Green Bay WRIGHT STATE DETROIT UIC at Cleveland State at Youngstown State LOYOLA	11/13/09 11/15/09 11/12/09 11/22/09 11/22/09 11/29/09 11/29/09 12/05/09 12/09/09 12/12/09 12/12/09 12/12/09 12/27/09 01/02/10 01/10/10 01/12/10 01/23/10 02/04/10 02/06/10 02/08/10 2/11/10 02/08/10 02/08/10 02/08/10 02/11/10 02/08/10 02/11/10 02/08/10 02/11/10 02/02/10 02/08/10 02/11/10 02/02/10 02/08/10 02/11/10 02/11/10 02/11/10 02/02/10 02/08/10 02/11/10 02/11/10 02/11/10 02/12/10 02/08/10 02/12/10 02/12/10 02/12/10 02/12/10 02/12/10 02/12/10 02/12/10 02/12/10 02/12/10 02/12/10 02/12/10 02/12/10 02/12/10 02/12/10 02/12/10 02/12/10 02/12/10 02/12/10	78-88 77-88 78-56 60-90 97-89 64-80 86-74 67-84 62-86 81-49 83-57 72-75 57-77 55-54 83-57 72-75 57-77 55-54 58-64 67-77 57-59 70-66 78-71 64-58 86-67 82-85 84-79 71-75 84-73	L W L W U L W U L W U L W U L W U L W U L W U U W U L W U U W U U W U L U L	KURTH,TOMM           0-1-5           3-0-0           3-1-0           0-1-1           0-0-0           0-2-2           DNP           6-1-2           3-0-2           4-4-2           0-3-4           3-6-1           0-1-0           0-2-2           2-1-1           3-4-1           5-2-3           3-3-5           0-1-1           0-1-2           0-1-3           6-3-1           0-1-0           5-4-0           3-10           3-3-0           0-0-0	KENNEY,MAT 2-2-2 8-3-3 0-2-1 0-2-2 2-1-2 11-0-2 2-3-7 3-1-0 9-3-2 5-3-2 0-1-4 2-2-1 7-1-1 10-2-2 0-0-2 5-2-4 3-3-3 0-0-0 0-1-2 0-0-1 5-0-1 9-4-3 11-2-4 0-1-1 2-2-2 3-6-4 6-3-0 15-8-5 27-6-3	WOOD, BRAND 25-5-2 30-1-0 12-3-0 24-2-0 39-9-3 19-4-0 12-7-3 7-1-2 21-9-1 13-5-6 23-6-1 13-5-6 23-6-1 18-5-0 22-5-2 18-8-1 13-2-3 6-5-5 20-6-6 17-4-2 16-2-0 14-6-4 12-8-6 26-4-2 18-9-3 18-3-2 18-3-2 14-3-1 22-2-3 10-3-3	HALVORSEN, 0-0-0 DNP 2-0-0 DNP 1-0-2 DNP 0-0-0 1-2-0 4-0-1 0-2-2 DNP 1-0-0 DNP 0-2-2 DNP 1-0-0 DNP DNP DNP DNP DNP DNP DNP DNP DNP DNP	MILOSEVIC, DNP 0-0-1-2 0-1-0 3-2-1 4-3-0 2-1-0 0-2-0 0-0-0 0-1-0 2-0-0 DNP DNP DNP DNP DNP DNP DNP DNP DNP DNP	BROEKHOFF, 3-0-0 7-1-1 0-2-2 3-1-1 14-5-2 2-2-1 2-1-1 2-2-0 5-2-0 9-2-0 9-2-0 17-8-1 7-2-4 5-1-1 3-0-0 0-3-0 0-2-0 5-2-1 3-5-1 13-8-3 4-9-0 20-3-0 8-5-1 10-4-3 7-13-0 3-11-1 18-9-0 1-2-0 0-4-1 10-5-2	
at Ball State at #6/4 North Carolina IU-SOUTH BEND at #2/2 Michigan State at Georgia Southern vs Troy vs Arkansas-Fort Smith at #23/20 Butler at #5/5 Purdue TOLEDO CONCORDIA (WIS.) at IPFW at Akron MILWAUKEE GREEN BAY at Detroit at Wright State YOUNGSTOWN STATE CLEVELAND STATE at UIC at Loyola at Milwaukee at Green Bay WRIGHT STATE DETROIT UIC at Cleveland State at Youngstown State	11/13/09 11/15/09 11/15/09 11/22/09 11/22/09 11/28/09 11/29/09 12/05/09 12/09/09 12/12/09 12/12/09 12/27/09 12/27/09 12/27/09 12/27/09 12/27/09 12/27/09 12/27/09 12/27/09 12/27/09 12/27/09 12/27/09 01/02/10 01/02/10 01/12/10 01/23/10 02/06/10 02/08/10 2/11/10 2/13/10	78-88 77-88 78-56 60-90 97-89 64-80 86-74 67-84 62-86 81-49 83-57 72-75 57-77 55-54 83-64 67-77 57-59 70-66 78-71 64-58 86-67 82-85 84-79 71-75 74-70 83-82 71-80 77-75	L L W L W L L W W L U W W L W W L W W L W W L W W L W W W L W W W L W W W L W W W L W W W L W L W W W L W L W W W L W L W W W L W L W W W W L W L W W W W L W L W W W W L W L W W W W L W W W W L W W W W L W W W W L W	KURTH,TOMM           0-1-5           3-0-0           3-1-0           0-1-1           0-0-0           0-2-2           DNP           6-1-2           3-0-2           4-4-2           0-3-4           3-6-1           0-1-0           0-2-2           2-1-1           3-4-1           5-2-3           3-3-1           3-3-5           0-1-1           0-1-2           0-1-3           6-3-1           0-1-0           5-4-0           3-1-0           3-3-0	KENNEY,MAT           2-2-2           8-33           0-2-1           0-2-2           2-1-2           11-0-2           2-3-7           3-1-0           9-3-2           5-3-2           0-1-4           2-2-1           7-1-1           10-2-2           0-1-4           2-2-1           7-1-1           10-2-2           0-0-2           5-2-4           3-3-3           0-0-1           5-0-1           9-4-3           11-2-4           0-1-1           2-2-2           3-6-4           6-3-0           15-8-5	WOOD, BRAND 25-5-2 30-1-0 12-3-0 24-2-0 39-9-3 19-4-0 12-7-3 7-1-2 21-9-1 13-5-6 21-6-6 23-6-1 18-5-0 22-5-2 18-8-1 13-2-3 6-5-5 20-6-6 17-4-2 16-2-0 14-6-4 12-8-6 26-4-2 18-9-3 18-3-2 18-3-2 18-3-1 22-2-3	HALVORSEN, 0-0-0 DNP 2-0-0 0-2-0 DNP 1-0-2 DNP 0-0-0 1-2-0 4-0-1 0-2-2 DNP 1-0-0 DNP 0NP DNP DNP DNP DNP DNP DNP DNP DNP DNP D	MILOSEVIC, DNP 0-0-1-2 0-1-0 3-2-1 4-3-0 2-1-0 0-2-0 0-0-0 0-1-0 2-0-0 DNP DNP DNP DNP DNP DNP DNP DNP DNP DNP	BROEKHOFF, 3-0-0 7-1-1 0-2-2 3-1-1 14-5-2 2-2-1 2-1-1 2-2-0 5-2-0 9-2-0 9-2-0 9-2-0 17-8-1 7-2-4 5-1-1 3-0-0 0-3-0 0-3-0 0-2-0 5-2-1 3-5-1 13-8-3 4-9-0 20-3-0 8-5-1 10-4-3 7-13-0 3-11-1 18-9-0 1-2-0 0-4-1	

#### Official Basketball Box Score -- Game Totals -- Final Statistics Detroit vs Valparaiso 02/06/10 1 p.m. at Valparaiso, Ind. (ARC)

#### Detroit 70 • 14-10, 7-6

			Total 3-Ptr Rebounds				ds .								
##	Player		FG-FGA	FG-FGA	FT-FTA	Off	Def	Tot	PF	TP	Α	ТО	Blk	Stl	Min
00	KEELING, Xavier	f	5-14	1-4	6-8	4	5	9	2	17	2	0	0	3	32
15	KENNEDY, Thomas	f	4-11	0-1	0-1	3	5	8	5	8	1	1	0	1	34
32	HOLMAN, Eli	С	4-6	0-0	5-9	5	2	7	4	13	0	2	0	0	24
01	SIMON, Chase	g	6-17	2-4	6-8	4	2	6	4	20	2	4	0	1	37
11	PAYNE, Woody	g	2-6	0-0	4-4	0	5	5	4	8	5	1	0	1	31
03	LEE, Lamar		0-2	0-2	0-0	0	0	0	0	0	1	1	0	0	5
04	EATMON, Curtis		0-1	0-0	0-0	0	0	0	1	0	0	1	0	0	2
05	FOSTER, Donavan		0-2	0-0	0-0	0	1	1	1	0	0	1	0	2	14
24	STEPHENS, Eulis		1-2	0-0	0-2	0	0	0	0	2	0	0	0	0	10
30	BLUE, Eugene		1-4	0-0	0-0	0	0	0	4	2	0	1	0	0	11
	Team					5	1	6							
	Totals		23-65	3-11	21-32	21	21	42	25	70	11	12	0	8	200
	FG % 1st Half:7-3619.4%FG % 1st Half:0-50.0%FT % 1st Half:10-1662.5%	2r	nd half: 3	6-29 55.2 8-6 50.0 1-16 68.8	0% Gar	me:	23-65 3-11 21-32	2	5.4% 7.3% 5.6%						Deadball Lebounds 3

#### Valparaiso 74 • 12-13, 7-6

			Total	3-Ptr		Rel	boun	ds							
##	Player		FG-FGA	FG-FGA	FT-FTA	Off	Def	Tot	PF	TP	Α	то	Blk	Stl	Min
04	JOHNSON, Cory	f	3-5	0-1	6-6	1	5	6	5	12	5	2	0	1	28
01	ROGERS, Michael	g	5-8	2-5	1-3	0	2	2	3	13	1	3	0	0	28
10	McPHERSON, Brandon	g	4-9	2-5	2-2	0	2	2	2	12	2	2	0	0	27
20	KURTH, Tommy	g	2-3	1-1	0-0	2	2	4	2	5	0	1	0	1	20
32	WOOD, Brandon	g	6-15	2-5	4-4	1	2	3	3	18	2	3	0	3	35
05	WITT, Cameron		2-3	0-0	2-2	3	0	3	5	6	0	3	1	0	8
14	LITTLE, Howard		1-2	0-1	1-1	0	0	0	1	3	0	0	0	0	11
23	KENNEY, Matt		1-2	0-1	0-0	0	2	2	2	2	2	2	4	0	19
45	BROEKHOFF, Ryan		0-7	0-6	3-4	1	10	11	1	3	1	1	1	2	24
	Team					1	4	5							
	Totals		24-54	7-25	19-22	9	29	38	24	74	13	17	6	7	200
	FG % 1st Half:14-3046.7%FG % 1st Half:3-1421.4%FT % 1st Half:12-12100.0%	2r	d half: 4-	-24 41.7 11 36.4 10 70.0	4% Gar	ne:	24-54 7-25 19-22	2	4.4% 8.0% 6.4%					_	Deadball Rebounds 3

Officials: Tim Hutchinson, Jeff Albright, Jerry Scherzinger Technical fouls: Detroit-HOLMAN, Eli. Valparaiso-JOHNSON, Cory. Attendance: 3654

Score by periods	1st	2nd	Total
Detroit	24	46	70
Valparaiso	43	31	74

Last FG - DETROIT 2nd-01:38, VALPO 2nd-02:04. Largest lead - DETROIT by 4 2nd-09:59, VALPO by 19 1st-00:41.

	In	Off	2nd	Fast	
Points	Paint	T/O	Chance	Break	Bench
DETROIT	36	19	16	10	4
VALPO	32	14	8	10	14

Score tied - 3 times. Lead changed - 5 times.

#### Official Basketball Box Score -- Game Totals -- Final Statistics Valparaiso vs Detroit 01/08/10 7:00 p.m. at Calihan Hall, Detroit, MI

#### Valparaiso 67 • 6-10, 1-3

			Total 3-Ptr Rebounds												
##	Player		FG-FGA	FG-FGA	FT-FTA	Off	Def	Tot	PF	TP	Α	то	Blk	Stl	Min
04	JOHNSON, Cory	f	10-16	3-3	8-10	3	2	5	2	31	2	1	1	1	37
01	ROGERS, Michael	g	2-6	1-2	0-0	1	2	3	3	5	1	3	0	0	32
14	LITTLE, Howard	g	3-3	0-0	0-0	3	4	7	1	6	2	1	0	2	20
20	KURTH, Tommy	g	1-3	1-2	0-0	0	4	4	1	3	1	1	0	1	28
32	WOOD, Brandon	g	6-10	1-1	0-1	0	2	2	5	13	3	6	0	2	27
10	McPHERSON, Brandon		1-5	0-3	0-0	0	0	0	3	2	1	3	0	0	21
23	KENNEY, Matt		2-6	1-3	0-0	0	2	2	2	5	4	0	0	2	26
42	MILOSEVIC, Milos		1-1	0-0	0-0	0	0	0	1	2	0	1	0	0	3
45	BROEKHOFF, Ryan		0-1	0-1	0-0	1	1	2	1	0	0	0	0	0	6
	Team					0	1	1				1			
	Totals		26-51	7-15	8-11	8	18	26	19	67	14	17	1	8	200
3	FG % 1st Half:14-2458.3%2nd half:12-2744.4%Game:26-5151.0%Deadball3FG % 1st Half:4-757.1%2nd half:3-837.5%Game:7-1546.7%ReboundsFT % 1st Half:2-540.0%2nd half:6-6100.0%Game:8-1172.7%1,1														

#### Detroit 77 • 11-5, 4-1

			Total 3-Ptr Rebounds												
##	Player		FG-FGA	FG-FGA	FT-FTA	Off	Def	Tot	PF	TP	Α	то	Blk	Stl	Min
00	KEELING, Xavier	f	4-6	0-2	7-10	1	2	3	3	15	3	1	0	2	30
15	KENNEDY, Thomas	f	6-13	2-3	3-4	3	3	6	0	17	2	2	0	0	38
32	HOLMAN, Eli	С	7-9	0-0	4-6	5	7	12	2	18	4	2	2	0	35
01	SIMON, Chase	g	5-9	2-4	2-4	0	3	3	3	14	2	5	1	2	32
11	PAYNE, Woody	g	1-2	0-0	1-2	0	1	1	1	3	3	4	0	4	33
03	LEE, Lamar		0-5	0-5	2-2	1	0	1	1	2	0	0	0	0	8
04	EATMON, Curtis		0-0	0-0	0-0	0	0	0	0	0	1	0	0	0	3
05	FOSTER, Donavan		2-4	2-2	0-0	1	0	1	1	6	0	0	0	0	8
24	STEPHENS, Eulis		0-2	0-1	0-0	1	0	1	0	0	0	0	0	0	5
30	BLUE, Eugene		1-1	0-0	0-0	0	2	2	0	2	0	0	1	0	8
	Team					0	1	1							
	Totals		26-51	6-17	19-28	12	19	31	11	77	15	14	4	8	200
3	FG % 1st Half:8-2334.8%2nd half:18-2864.3%Game:26-5151.0%Deadball3FG % 1st Half:1-616.7%2nd half:5-1145.5%Game:6-1735.3%ReboundsFT % 1st Half:7-1163.6%2nd half:12-1770.6%Game:19-2867.9%3														

Officials: Lamar Simpson, Lamont Simpson, Terry Wymer Technical fouls: Valparaiso-None. Detroit-None. Attendance: 2277

Score by periods	1st	2nd	Total
Valparaiso	34	33	67
Detroit	24	53	77

Last FG - VALPO 2nd-00:13, DETROIT 2nd-01:11. Largest lead - VALPO by 10 1st-00:56, DETROIT by 13 2nd-00:27.

	In	Off	2nd	Fast	
Points	Paint	T/O	Chance	Break	Bench
VALPO	34	9	14	11	9
DETROIT	36	21	14	15	10

Score tied - 3 times. Lead changed - 6 times.